

# **Environmental Reactivity of Solid State Hydride Materials: Modeling and Testing for Air and Water Exposure**

D.L. Anton <sup>a</sup>, C.W. James, D.A. Tamburello, J.A. Cortes-Concepcion, J.R. Gray, and K.S. Brinkman

Savannah River National Laboratory, Aiken, SC, 29808, USA a donald.anton@srnl.doe.gov

#### **Abstract**

To make commercially acceptable condensed phase hydrogen storage systems, it is important to understand quantitatively the risks involved in using these materials. A rigorous set of environmental reactivity tests have been developed based on modified testing procedures codified by the United Nations for the transportation of dangerous goods. Potential hydrogen storage materials,  $2\text{LiBH}_4\cdot\text{MgH}_2$  and  $N\text{H}_3\text{BH}_3$ , have been tested using these modified procedures to evaluate the relative risks of these materials coming in contact with the environment in hypothetical accident scenarios. It is apparent that an ignition event will only occur if both a flammable concentration of hydrogen and sufficient thermal energy were available to ignite the hydrogen gas mixture. In order to predict hydride behavior for hypothesized accident scenarios, an idealized finite element model was developed for dispersed hydride from a breached system. Empirical thermodynamic calculations based on precise calorimetric experiments were performed in order to quantify the energy and hydrogen release rates and to quantify the reaction products resulting from water and air exposure. Both thermal and compositional predictions were made with identification of potential ignition event scenarios.

**Keywords:** Hydrogen storage, Metal Hydride, Environmental Reactivity, Water Exposure, Air Exposure

## Introduction

Although extensive studies exist on the safety properties of hydrogen gas itself [1-3] less is known about the reactivity of solid state hydrogen storage materials when exposed to the environmental surroundings (i.e.- water, water vapor, and air). It is important to understand the risks in using these materials such as in the case of a hydrogen storage tank being breached and hydride material that is exposed to the environment or dispersed onto the ground. The assessment of risks associated from hydrogen gas release and ignition; along with the flammability of resultant dehydrogenation products are critical. A number of early reports focusing on NaAlH<sub>4</sub> were made in preparation for handling and building prototype hydrogen storage systems [4-6]. This report generated and compiled data including the identification of gas and solid products resulting from air and water exposure. More recently, other publications have been published that discusses safety aspects of such materials as NaAlH<sub>4</sub> and 8LiH·3Mg(NH<sub>2</sub>)<sub>2</sub> [7, 8].

This report will discuss the environmental reactivity of two potential hydrogen storage materials: a *destablized* mixture of lithium borohydride (LiBH<sub>4</sub>) and magnesium hydride (MgH<sub>2</sub>) in a molar ratio of 2 to 1, respectively and the chemical hydride ammonia borane. For the destabilized LiBH<sub>4</sub> material, Vajo et al[9] showed that the formation of MgB<sub>2</sub> during dehydrogenation stablizes the LiBH<sub>4</sub> and reduces the enthalpy of reaction. The "destabilized" mixture has been reported to have a >10wt% H<sub>2</sub> capacity and rechargeable under reasonable pressure and temperature (1 to 10 atm and 20 to  $100^{\circ}$ C) [9, 10].

$$LiBH_4 + \frac{1}{2}MgH_2 \leftrightarrow LiH + \frac{1}{2}MgB_2 + 2H_2$$
 (1)



The second material of interest, ammonia borane (NH<sub>3</sub>BH<sub>3</sub>), has been the subject of a number of studies as a chemical hydride due to its high hydrogen capacity (19 wt%) and low dehydrogenation temperature of 100°C (373 K) [9,10]. Furthermore, ammonia borane has good thermal stability and is readily available commercially.

The purpose of this paper is to explain the details related to an idealized computational model that was developed to explain the hazards associated with these materials being dispersed from a hydrogen storage tank for a breach-of-tank scenario. The model takes into account empirical thermodynamic data obtained using isothermal calorimetry, where each material can be exposed to various degrees of liquid water, water vapor, and air contact. Calorimetry allows for time resolved data such as heat and hydrogen generation and rate of reaction to be measured for various environmental exposure scenarios. These results are then input into the finite element model, to gain insight to the spatially resolved reaction rates with both thermal and compositional information. It will be shown that time and location for coincidental hydrogen minimum ignition temperature and minimum flammability concentration can be resolved. Such studies give insight into environmental exposure scenarios and, ultimately, will help reduce the number of experiments needed to explain the environmental reactivity behavior of different solid-state hydrogen storage materials.

## **Experimental Procedures**

Specimens were prepared by mixing commercially pure  $MgH_2$  and  $LiBH_4$ . Milling was conducted in a Spex mill for 1 hr., under an argon atmosphere with a ball-to-sample ratio of 20 to 3. Ammonia Borane was purchased commercially from Sigma Aldrich and used as-received. Approximately 3 grams of ammonia borane was discharged using a Sievert's apparatus at  $180^{\circ}$ C (heating rate of  $10^{\circ}$ C/min) and 1 bar of backpressure for 3 hours.

To quantify the heat released through contact with dry and humidified air and liquid water, oxidation and hydrolysis studies were performed in a Calvet calorimeter. Liquid water tests were performed using a mixing cell with pH-neutral water to react 5-10 mg of solid with 1 ml of water. Controlled humidity air reaction measurements were conducted at varying relative humidity levels (0-80%RH) and temperatures (40 and 70 °C). For these measurements, the calorimeter equipped with a flow cell utilizing either argon or air as the carrier gas with a flow rate of 10 ml/min reacting with 5-10 mg of solid. [11, 12]. Thermal Gravimetric Analysis (TGA) was utilized at various heating heats (0.8, 2, 5, and 10 °C/min) to determine the kinetics of ammonia borane, which was inputted into the modeling effort. In addition, residual gas analysis (RGA) was used to quantify the amount of impurities with respect to hydrogen for the gas released during testing.

## Modeling

Figure 1 shows the representation of a single sphere of  $2LiBH_4 \cdot MgH_2$  used in the model. The governing equations solved for each analysis include mass, momentum, and energy balances, plus additional kinetics equations based on the chemical kinetics data. The following assumptions were made to simplify the analysis:



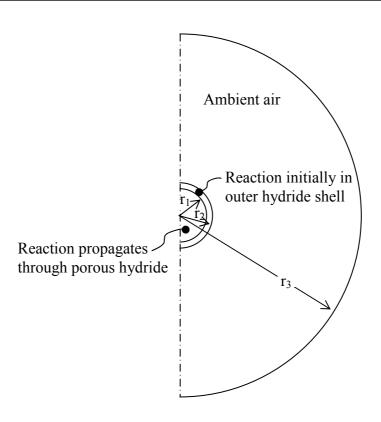


Figure 1: Schematic of sphere used in modeling of 2LiBH<sub>4</sub>·MgH<sub>2</sub>.

- The ambient fluid is dry air.
- The calorimetry data at 70 °C for the liquid water and 2LiBH<sub>4</sub>:MgH<sub>2</sub> is assumed to be the worst case scenario with the fast reaction rate and highest heat of reaction for this system.
- The heat and mass generation source is based upon the worst case scenario as stated in the
  assumption above and is modeled as temperature, pressure, and material composition
  independent. Thus, the heat and mass generation source, which varies with time and
  position, will continue regardless of the fluid or material temperature, fluid pressure, or
  species concentrations.
- All reactions begin in the outer shell of the hydride sphere.
- The material is a uniform 50% porous sphere.
- Mass transport considerations and limitations within the porous sphere that would be present due to binders or other pelletization considerations are not addressed in this work.
- The material properties are constant during the simulation.
- The ambient air properties are allowed to change with temperature and pressure via the ideal gas law.

The built-in hydrogen-air reaction within FLUENT [9] is used to mark the hydrogen ignition even when/if it occurs. However, the model is only designed to capture the events leading up to the ignition event and is not designed to model the ignition event itself or the events following the ignition event

# **Results and Discussion**

## **UN Derivative Testing**

Six tests were adopted from United Nation's protocol on the Transport of Dangerous Goods [13] to evaluate the flammability and water reactivity of various solid state hydrogen storage materials. Table 1 is a summary of these test results. The tests conducted to assess the environmental reactivity of the materials are divided into two categories: Flammability and Water



Contact. Flammability tests include pyrophoricity, self-heating, and burn rate. Water reactivity focuses on material contact with water, which includes water immersion, surface exposure (contact), and water drop. The 2LiBH<sub>4</sub>·MgH<sub>2</sub> is less reactive by an order of magnitude, than data reported for 8LiH·Mg(NH<sub>2</sub>)<sub>2</sub> and NaAlH<sub>4</sub>[7, 8] in both flammability (burn rate) and water reactivity. Ammonia borane is the least reactive hydrogen storage material with respect to 2LiBH<sub>4</sub>·MgH<sub>2</sub>, 8LiH·Mg(NH<sub>2</sub>)<sub>2</sub>, and NaAlH<sub>4</sub> based on the behavior observed during the environmental exposure involved in the series of UN tests. The only test ammonia borane failed was that of self-heating. The material self-heated to close to 300°C, possibly due to the oven temperature being close to the dehydrogenation temperature of ammonia borane and a large flux of hydrogen available for reaction. No water reactivity was observed.

Table 1: UN Testing results for charged 2LiBH<sub>4</sub>·MgH<sub>2</sub> and NH<sub>3</sub>BH<sub>3</sub>.

Material / UN Test	Pyrophoricity	Self-Heat	Burn Rate	Water Drop	Surface Contact	Water Immersion
2LiBH <sub>4</sub> ·MgH <sub>2</sub> SRNL	No ignition event. Hygroscopic material absorbed H <sub>2</sub> O from air.	Self-heated $\sim$ 300°C within 5 min at as $T_{oven} = 150$ °C is approached.	Flame propagated in 5 sec with burn rate of 52 mm/sec.	2 H <sub>2</sub> O drops required for near- instant ignition.	Material ignited	No ignition event recorded. Gas evolved at longer times. (5 min)
NH <sub>3</sub> BH <sub>3</sub> SRNL	No ignition event. Hygroscopic material absorbed H <sub>2</sub> O from air.	Self-heated ~ 300°C within 10 min, 5 min at T <sub>over</sub> =150 °C	Flame propagated in 6 sec with burn rate of 33 mm/sec	No reactivity detected	No ignition event recorded. Gas evolved at longer times. (5 min)	No reactivity detected

 $2LiBH_4 \cdot MgH_2$ 

## Calorimetry

Figure 2 displays the normalized heat flow (mW/mghydride) for the 2LiBH<sub>4</sub>:MgH<sub>2</sub> reaction with liquid water in a mixing cell compared with water vapor in a gas flow cell[11, 14]. The amount of total water addition in excess of stoichiometry is 32 times for liquid water and 4 times (after a reaction time of 12 hours) for the conditions of 40°C and 30% relative humidity. The qualitative difference observed for heat flow is believed to be due to the difference in gas/solid versus liquid/solid interfacial reactions and is currently under further investigation. The total energy release of the water vapor reaction was greater (-268 kJ/mol) than the energy release upon liquid water hydrolysis (-223 kJ/mol). In addition the final crystalline reaction products were different in the two cases: the reaction with 30% relative humidity air resulted in LiB(OH)<sub>4</sub> and residual MgH<sub>2</sub>, while the liquid water hydrolysis resulted in LiB(OH)<sub>4</sub>, H<sub>6</sub>B<sub>2</sub>O<sub>6</sub> and LiB(OH)<sub>2</sub>(O<sub>2</sub>) phases along with amorphous components. Overall, in both the liquid mixing and gas flow reactions the trend is for a lower measured energy compared to the thermodynamically predicted reactions. As reported earlier, these discrepancies are to the fact that the actually observed products do not match those predicted from thermodynamics and often have a significant degree of amorphous character. Despite discrepancies in theoretical versus experimental heat release, the kinetics of energy release empirically determined for these materials via calorimetry will be used as input data for modeling the environmental reactivity under accident scenarios as described in the subsequent section.



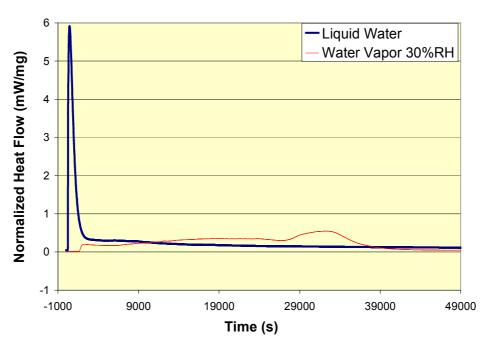


Figure 2: Normalized heat flow (mW/mg) during hydrolysis/oxidation of 2LiBH<sub>4</sub>·MgH<sub>2</sub> with liquid water at 40°C and with 30% relative humidity air at 40°C (10 ml/min flow rate).

## Modeling

The first risk mitigation strategy for a self heating powder would be to pelletize it so that fine particles do not react with air and or ambient water vapor. In this instance it is important to identify what maximum diameter pellet would self heat to the point where the minimum hydrogen ignition temperature was reached. Two different "accident" scenarios were considered for material in a spherical pelletized form of varying radii: (i) air has completely penetrated the intergranular space within the pellets and (ii) hydrogen still occupies the intergranular space.

For the first scenario, the hydride is initialized with ambient air filling the porous media. This scenario assume that the hydride has been released from its container for a short amount of time prior to any chemical reaction occurring, which allows all of the hydrogen gas to be expelled from the hydride prior to the reaction and be replaced with ambient air. Pertinent model parameters are summarized in Table 2, with results from these simulations shown in Figure 3 and summarized in Table 3. The smallest diameter hydride spheres (0.05 inch and ¼ inch models) never reach the lower flammability limit (LFL = 0.04) for hydrogen concentration, which means no reaction event occurs. For the larger spheres (½ inch and higher models), the LFL and/or the auto-ignition temperature (500°C or 571°C depending on the H<sub>2</sub> concentration) of hydrogen is reached and a reaction event occurs. Thus, there is a critical radius between ¼ and ½ inch that indicates the minimum amount of material necessary for a hydrogen reaction event to occur.



Table 2.	<b>Model Parameters</b>	for norous	2LiBH.	$\cdot M_{\sigma}H_{\sigma}$
rabic 2.	MIDUCI Farameters	101 porous	<b>4</b> LIDI14	1012117

Parameter	Value			
Material porosity ( $\varepsilon$ )	0.5			
Particle Diameter $(D_p)$	3.7x10 <sup>-6</sup> m			
Material density $(\rho)$	927 kg/m <sup>3</sup>			
Material thermal conductivity ( <i>k</i> )	0.5 W/m-K			
Material specific heat $(C_p)$	1583 J/kg-K			
Heat/Mass generation	Based on calorimetry data			
Reaction propagation	0.03 mm/s*			
Model dimensions:	Model	$r_1$ (in)	$r_2$ (in)	$r_3$ (in)
	0.05 in	0.00	0.05	10.05
	¹⁄₄ in	0.20	0.25	10.25
	½ in	0.45	0.50	10.50
	1 in	0.95	1.00	11.00
	1 ½ in	1.45	1.50	11.50
	2 in	1.95	2.00	12.00
	2 ½ in	2.45	2.50	12.50

Note: \*based on contamination model [8]

Figure 2 shows the species concentration major components of the hydrogen-air reaction for the  $\frac{1}{2}$  inch sphere model. Note that as the  $H_2$  and  $O_2$  burn away, water vapor ( $H_2O$ ) increases in their place. Similar results are seen for the larger spheres (1 inch and greater models), but are not shown.

For the second scenario, the hydride is initialized with hydrogen gas filling the porous media. This scenario assume that the chemical reaction occurs immediately after the hydride is released from its container, which means the porous space within the hydride is still full of 100% hydrogen gas at the start of the numerical simulation. It was observed that due to the high dissipation rate of  $H_2$  into the ambient atmosphere, most of the hydrogen has been expelled from the hydride prior to the start of the chemical reaction (mass/heat generation) within the simulation. Thus, the hydrogen-initialized hydride models yielded similar results to the air-initialized hydride models and are not shown.



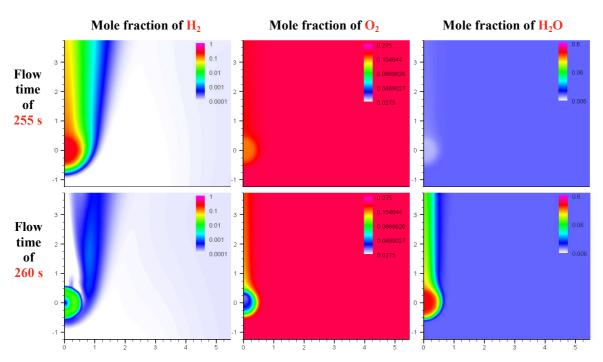


Figure 3: Mole fractions of  $H_2$ ,  $O_2$ , and  $H_2O$  before and after hydrogen ignition (255s and 260s, respectively) for the axi-symmetric sphere with a  $\frac{1}{2}$  inch radius.

Table 3: Axisymmetric Sphere Results for air-initialized hydride

Model	H <sub>2</sub> Ignition Event	H <sub>2</sub> mole fraction (mf)	Temperature
0.05 in	None	Maximum value of $0.0123$ at $t = 160s$	Maximum temperature of $164.2^{\circ}$ C at $t = 300$ s
½ in	None	LFL reached between $t = 55s$ and $60s$ Max of $0.135$ at $t = 230s$	Maximum temperature of 752.4°C at t = 370s
½ in	Between t = 255s & 260s: $H_2 \text{ mf} = 0.266 \text{ and } 0.015$ $Temp = 569^{\circ}\text{C} \text{ and } 571^{\circ}\text{C}$	LFL reached between $t = 30s$ and 35s Max of 0.266 at $t = 255s$	Maximum temperature of 1422°C at t = 540s
1 in	Between $t = 200s \& 203s$ : $H_2 \text{ mf} = 0.323 \text{ and } 0.0503$ $Temp = 327^{\circ}C \text{ and } 361^{\circ}C$	LFL reached at $t = 25s$ Max of 0.323 at $t = 200s$	Maximum temperature of $2184^{\circ}$ C at $t = 963$ s
1.5 in	Between t = 180s & 185s: $H_2$ mf = 0.343 and 0.0939 Temp = 263°C and 316°C	LFL reached between t = 20s and 25s Max* of 0.343 at t = 180s	Temperature reaches 2250°C at t = 1000s (and still rising)
2 in	Between $t = 170s \& 175s$ : $H_2 \text{ mf} = 0.361 \text{ and } 0.117$ $Temp = 234^{\circ}C \text{ and } 293^{\circ}C$	LFL reached between t = 20s and 25s Max* of 0.361 at t = 170s	Temperature reaches 2563°C at t = 1000s (and still rising)
2.5 in	Between t = 180s & 183s: H <sub>2</sub> mf = 0.410 and 0.209 Temp = 255°C and 668°C	LFL reached between t = 20s and 25s Max* of 0.410 at t = 180s	Temperature reaches 2312°C at t = 1000s (and still rising)



# Ammonia Borane (NH<sub>3</sub>BH<sub>3</sub>)

Figure 4 shows the calorimetric behavior of ammonia borane in the charged and discharged of the as-received and dehydrogenated material for exposure to dry and humid air (30%RH) at 40°C over an 18 hour period. In the case of dry air, endothermic behavior is observed with a calculated enthalpy of 5.9 and 32.1 kJ/mol NH<sub>3</sub>BH<sub>3</sub> for the charged and discharged state respectively[12]. This behavior is attributed to ammonia borane having a low, initial dehydrogenation temperature (70°C) and oxidation from exposure to air. The discharged material has a higher enthalpy value due to material stability. However, the introduction of 30% water vapor to the system initiates an exotherm of -15.2 and -49.4 kJ/mol NH<sub>3</sub>BH<sub>3</sub> for the charged and discharged states respectively. The behavior in the discharged state is related to the decomposition of ammonia borane and the stability of the material after discharge. X-ray diffraction analysis showed pure crystalline ammonia borane starting material, Figure 5(a). However, amorphous material was identified as the resultant material after exposure to air and water vapor. This is similar to the XRD pattern of the dehydrogenated material shown in Figure 5(b).

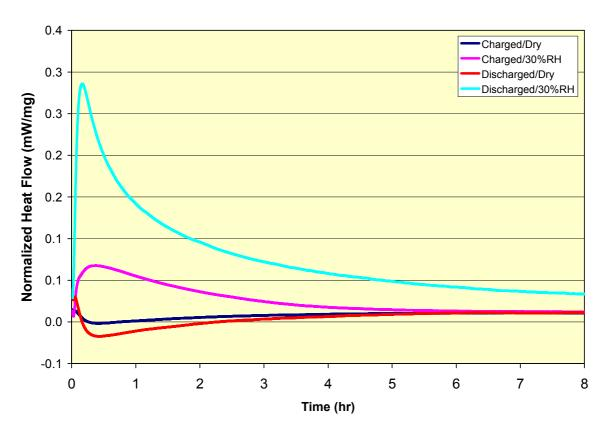
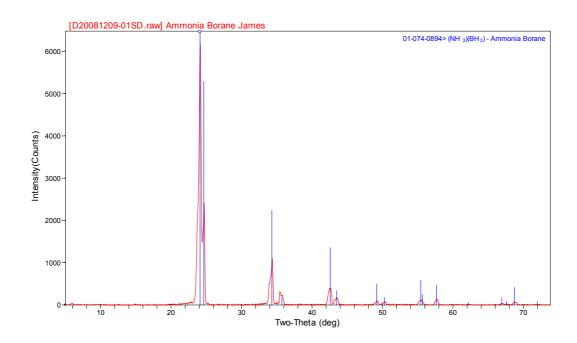


Figure 4: Heat Flow of charged and discharged Ammonia Borane for an 8 hour period in the charged and discharged state in dry air and 30%RH environment







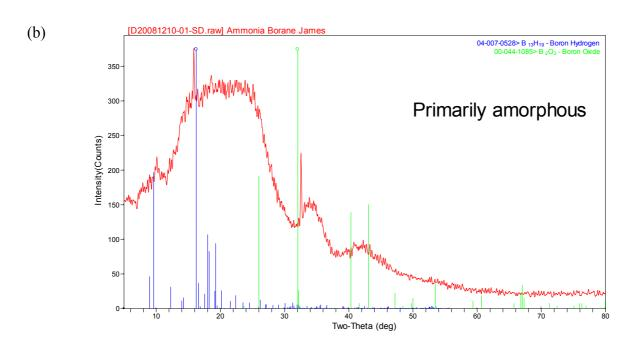


Figure 5: (a) XRD pattern of charged Ammonia Borane (b) XRD pattern of discharged Ammonia Borane



## **Conclusions**

As the use of solid-state hydrogen storage materials become more prevalent, the understanding of the environmental reactivity is imperative. This includes the risks and hazards associated with each material. These risks are unique for each material and thus significant experimental data needs to be generated to understand the reactivity of these materials with potential environmental scenarios. This study has shown the calorimetric results of dry and humid air exposure of both charged and discharged 2LiBH4·MgH2 and NH3BH3. The 2LiBH4·MgH2 material was much more reactive than the NH3BH3, releasing nearly an order of magnitude more heat per mole, but still somewhat less reactive than NaAlH4. NH3BH3, reacted endothermically upon exposure to both dry and humid environments with the discharged state somewhat more reactive.

A finite element modeling approach was developed to describe behavior for a breach-of-tank scenario when pelletized material is ejected. This model took into account the simultaneous generation and loss of heat and hydrogen through radiative, convective means. The  $2\text{LiBH}_4\cdot\text{MgH}_2$  system was modeled using a 2-D axi-symmetric sphere to determine a critical radius (025 in < r < 0.5 in) for the auto-ignition of hydrogen to occur. These models incorporate thermal data from the self-heating test (UN testing) and calorimetry for water and air exposure to quantify the energy and hydrogen release rates. It was concluded that FEM approaches to predicting potential ignition events are promising. Both minimum ignition temperatures and minimum ignition concentrations were identified and potential ignition circumstances predicted. Further work in modeling and validation of the models for potential accident scenarios is warranted in order to reduce the time and expense of performing physical experiments.

#### Acknowledgements

The authors would like to thank David Missimer and Joe Wheeler for their XRD and laboratory support, respectively. This work was funded under the U.S. Department of Energy (DOE) Hydrogen Storage Program managed by Dr. N. Stetson.

#### References

- [1] Fisher M. Safety Aspects of Hydrogen Combustion in Hydrogen Energy-Systems. Int J Hydrogen Energy 1986;11:593.
- [2] Fisher M. Safety Aspects in Hydrogen Energy Systems. Hydrogen Syst. Pap. Int. Symp. 1986;2:491.
- [3] Hord J. How safe is hydrogen? Hydrogen Energy Distrib., Symp. Pap 1979:613.
- [4] Mosher DT, X.; Arsenault, S.; Laube, B.; Cao, M.; Brown, R.; Saitta, S.; Costello, J. High Density Hydrogen Storage System Demonstration Using NaAlH<sub>4</sub> Complex Compound Hydrides. DoE FY 2006 Merit Review & Peer Evaluation Report, 2006.
- [5] Mosher DA, Arsenault S, Tang X, Anton DL. Design, fabrication and testing of NaAlH4 based hydrogen storage systems. Journal of Alloys and Compounds 2007;446-447:707.
- [6] Dedrick D, Behrens R, Bradshaw R. The Reactivity of Sodium Alanates with O2, H2O, and CO2. Sandia National Laboratory 2007;SAND2007-4960.
- [7] Lohstroh W, Fichtner M, Breitung W. Complex hydrides as solid storage materials: First safety tests. Int J Hydrogen Energy 2009;34:5981.
- [8] Tanaka H, Tokoyoda K, Matsumoto M, Suzuki Y, Kiyobayashi T, Kuriyama N. Hazard assessment of complex hydrides as hydrogen storage materials. Int J Hydrogen Energy 2009;34:3210.
- [9] Vajo JJ, Skeith SL, Mertens F. Reversible Storage of Hydrogen in Destabilized LiBH4. J. Phys. Chem. B 2005;109:3719.



- [10] Satyapal S, Petrovic J, Read C, Thomas G, Ordaz G. The U.S. Department of Energy's National Hydrogen Storage Project: Progress towards meeting hydrogen-powered vehicle requirements. Catalysis Today 2007;120:246.
- [11] James CW, Tamburello D, Brinkman K, Gray JR, Hardy B, Anton DL. Environmental Exposure of 2LiBH4+MgH2 using Empirical and Theoretical Thermodynamics ICHS. Ajaccio-Corsica, France: International Journal of Hydrogen Energy, 2010.
- [12] James CW, Cortes JA, Anton DL. Determination of the Environmental Reactivity within Solid-State Hydrogen Storage Systems using Theoretical Thermodynamics. 2010 *In Progress*.
- [13] United Nations Recommendations on the Transport of Dangerous Goods, Manual of Tests and Criteria, 3rd revised edition, 1999.
- [14] Brinkman KS, Gray JR, James CW, Cortes-Concepcion J, Anton DL. Fundamental Reactivity Testing and Analysis of the Hydrogen Storage Material System 2LiBH4•MgH2. Int J Hydrogen Energy 2010:In Progress.

