Respondent Information (Not for Publication)

Α0 Name: Nancy T. James Title: Statistical Research Analyst Office: Institutional Research Mailing Address: 302 Sikes Hall City/State/Zip: Clemson SC 29634 Country: United States Phone: 864-656-0584 Fax: 864-656-0163 Email Address ntjames@clemson.edu Are your responses to the CDS posted for references on your institution's Web site? Yes If yes, please provide the URL of the corresponding Web page: https://www.clemson.edu/institutional-effectivenes We invite you to indicate if there are items on the CDS for which you cannot use the requested analytic convention, or cannot provide data for the cohort requested, whose methodology is unclear, or about which you have questions or comments in general. This information will not be published but will help the publishers further refine CDS items.

Jui ess II	nformation	
Name of C	College/University:	
Clem s on U		
Mailing Ad	ddress:	
City/State	e/Zip:	
Clemson	SC 29634	
Country:		
Unite d State	es s	•
Street Add	dress (if different):	
Main Phon	oo Nuwalaaw	
864-656-33		
	me Page Address:	
www.clems		
	s Phone Number	
864-656-22		
Admissions	s Toll-Free Phone Number:	
Admissions	s Office Mailing Address:	
105 Sikes H	Hall Box 345124	
City/State	e/Zip:	
Clemson	SC 29634-512	
Country:		
United State		
	s Fax Number:	
864-656-24		
	s Email Address:	
c u a d mi ss io	ns@clemson.edu	

	http://www.clemson.edu/prospective-students/
	If you have a mailing address other than the above to which applications should be sent, please provide:
	City/State/Zip:
	Country:
	Select
	ource of institutional control Check only one):
A2	
	Public
	a ss ify yo ur undergradu ate stitution:
А3	
	Coeducational college
Αc	ca d emic year calen d ar:
A4:	Academic year calendar
	Semester
	If you chose 'Differs', please describe here:
	If you chose 'Other', please describe here:
	egrees offered by your stitution:
A5:	Degrees offered by your institution
] Certificate
] Diploma

	Associate
	Transfer Associate
	Terminal Associate
\boxtimes	Bachelor's
\boxtimes	PostBachelor's certificate
\boxtimes	Master's
\boxtimes	Post-Master's certificate
	Doctoral/Research
	Doctoral/Professional
	Doctoral Other
\boxtimes	Doctoral
or (2) (hou	Saving the form does not Lock it. You may return at any time to make changes update your data. Once saved, your data is published directly to our website, usually within 48 urs. No final "Submit" button or procedure is necessary. ertify that the data contained in this form are accurate, correct, and up-to-date.
	Name:
	Nancy T. James
	Title:
	Research Analyst
	Phone:
	864-656-0584
	Email:
	ntjame s@ clem s on.e du
	itutional Enrollment - Men Women
ins stu	ovide numbers of students for each of the following categories as of the stitution's official fall reporting date or as of October 15, 2017. Note: Report idents formerly designated as "first professional" in the graduate cells.
	Full-Time Part-Time Full-Time Time
	*Gender *Gender Men Women Men Women <mark>Not</mark> Not
llnda.	Specified* Specified*
	ograduates
	egree-seeking, first-time freshmen
	1,699 1,947 1 2

Other first-y	/ear, d egree	- s eeking					
186	119	9	3				
ll othe r d e	g r ee- s eekin	ng					
7,636	7,008	337	225				
otal d eg r e	e- <i>s</i> eeking						
9,521	9,074	347	230				
All othe r u n	dergraduate	es enrollec	l in credit cour	ses			
23	24	97	86				
otal u n d er	araduatos						
9,544	9,098	444	316				
9,544	9,098	444	310				
		Man	Wanan M	\\		*Gender	*Gender
		Men	Women M	en w	omen	Not Specified	Not Specified*
aduate							
Degree-s	eeking, fi rs t	-time				_	
573	435	301	619				
All other	degree- s eel	king					
1,048	789	579	601				
All other	araduates e	nrolled in	credit courses				
3	1	14	22				
		1					
Total g r a	<i>du</i> ate						
1,624	1,225	894	1,242				
	1,225		1,242				
			1,242				
Total all	1,225 undergradua		1,242				
Total all	1,225 undergradua		1,242				
Total all 19,402 Total all 4,985	1,225 undergradua graduate:	tes:					
Total all 19,402 Total all 4,985	1,225 undergradua	tes:					

Category

B2 Enrollment by Racial/Ethnic Category. Provide numbers of undergraduate students for each of the following categories as of the institution's official Fall reporting date or as of October 15, 2017. Include international students only in the category "Nonresident aliens." Complete the "Total Undergraduates" column only if you cannot provide data for the first two columns. Report as your institution reports to IPEDS: persons who are Hispanic/Latino should be reported only on the Hispanic/Latino line, not under any race, and persons who are non-Hispanic/Latino multi-racial should be reported only under "Two or more races."

Degree-Degree- seeking UNDER-**Total UNDER- GRADUATES** seeking FIRST-**GRADUATES** (including (both degree- and non-TIME FIRSTfirst-time first-year) degree- seeking) **YEAR** Nonresident aliens 12 137 182 Hispanic/Latino 132 722 727 Black or African American, non-Hispanic/Latino 230 1,265 1,279 White, non-Hispanic/Latino 3,050 15,932 16,078 American Indian or Alaska Native, non-Hispanic/Latino 40 Asian, non-Hispanic/Latino 87 455 463 Native Hawaiian or other Pacific Islander, non-Hispanic/Latino 1 5 5 Two or more races, non-Hispanic/Latino 129 563 569 Race and/or ethnicity unknown 6 54 59 TOTAL 3,649 19,172 19,402

Persistence

B3 Number of degrees awarded by your institution from July 1, 2016 to June 30, 2017

Certificate/diploma
Associate degrees
Bachelor's degrees
4,166
Postbachelor's certificates
78
Master's degrees
1,376
Post-Master's certificates
24
Doctoral degrees - research/scholarship
231
Doctoral degrees - professional practice
Doctoral degrees - other

Graduation Rates

The items in this section correspond to data elements collected by the IPEDS Web-based Data Collection System's Graduation Rate Survey (GRS). For complete instructions and definitions of data elements, see the IPEDS GRS Forms and Instructions for the 2017-18 Survey.

In the following section for bachelor's or equivalent programs, please disaggregate the Fall 2010 and Fall 2011 cohorts (formerly CDS B4-B11) into four groups:

- Students who received a Federal Pell Grant*
- Recipients of a subsidized Stafford Loan who did not receive a Pell Grant
- Students who did not receive either a Pell Grant or a subsidized Stafford Loan
- Total (all students, regardless of Pell Grant or subsidized loan status)

*Students who received both a Federal Pell Grant and a subsidized Stafford Loan should be reported in the "Recipients of a Federal Pell Grant" column.

For each graduation rate grid below, the numbers in the first three columns for Questions A-G should sum to the cohort total in the fourth column (formerly CDS B4-B11).

For Bachelor's or Equivalent Programs

Diagon provide data for the Call 2011 ashort if available of Call 2011 ashort data are not available

Prease provide data for the Fall 2011 conort if available. If Fall 2011 conort data are not available, provide data for the Fall 2010 cohort.

Recipients of a Students who

Fall 2010 Cohort

	Recipients Federal Pel Grant	Stattordio	Grant or a	columns to the
A - Initial 2010 undergraduate s		me, full-time, bach	nelor's (or equivalent	t) degree-seeking
497	855	1,627	2,979	
following reaso	n <mark>s: d</mark> ecea s ed, per	manently disabled	ersist and did not gra I, armed forces, forei Ital allowable exclus	gn ai d s ervice of the
0	0	2	2	
C - Final 2010 c	ohort, after adjus	sting for allowable	exclusions	
497	855	1,625	2,977	
Aug. 31, 2014)			ed the program in fo	
		ıg. 31, 2014 and by		,
		w many complete g. 31, 2015 and by A	ed the program in mo	ore than five yea rs
G - Total gradu	ating w ithin s ix y	ea rs (su m of line s	D, E, and F)	
350	676	1,388	2,414	
H - Six-year gra	duation rate for	2010 cohort (G d iv	rided by C)	
70 %	79 %	85 %	81 %	

Report for the cohort of full-time first-time bachelor's (or equivalent) degree-seeking undergraduate students who entered in fall 2011. Include in the cohort those who entered your institution during the summer term preceding fall 2011.

Recipients of a Students who

	Recipients of a Federal Pell Grant	Subsidized Stafford Loan who did not receive a Pell Grant	did not receive either a Pell Grant or a subsidized Stafford Loan	Total (sum of 3 columns to the left)
A - Initial 2011 co undergraduate stu	phort of first-time, f udents	full-time, bacheloi	r's (or equivalent)	degree-seeking
494	840	1,563	2,897	
following reasons	2011 cohort, how m s: deceased, perman ent, or official churc	nently <mark>dis</mark> able d , arr	med forces, foreig	n ai d s ervice of the
0	0	2	2	
C - Final 2011 co	hort, after adjusting	g for allowable exc	clusions	
494	840	1,561	2,895	
D - Of the initial Aug. 31, 2015)	2011 cohort, how m	nany complete d th	ne program in four	years or less (by
233	464	1020	1717	
	2011 cohort, how m or less (after Aug. 3			e than fo ur yea rs
93	193	299	585	
	2011 cohort, how m r less (after Aug. 31			e than five yea rs
24	20	36	80	
G - Total graduat	ing w ithin s ix yea rs	(sum of lines D, E	, and F)	
350	677	1,355	2,382	
H - Six-year grad	uation rate for 2011	. cohort (G divided	d by C)	
71 %	81 %	87 %	82 %	

For Two-Year Institutions

Please provide data for the 2014 cohort if available. If 2014 cohort data are not available, provide data for the 2013 cohort.

20	113	C	a b	_	nd-
ZU			211	O	ΙL

B17	2. Initial 2013 cohort, total of first-time, full-time degree/certificate-seeking students:
fol	3. Of the initial 2013 cohort, how many did not persist and did not graduate for the lowing reasons: deceased, permanently disabled, service in the armed forces, foreign aid vice of the federal government, or official church missions; total allowable exclusions:
	4. Final 2013 cohort, after adjusting for allowable exclusions (Subtract question B 13 om question B 12):
B1!	5. Completers of programs of less than two years duration (total):
B10	6. Completers of programs of less than two years within 150 percent of normal time:
B1 ⁻	7. Completers of programs of at least two but less than four years (total):
	8. Completers of programs of at least two but less than four-years within 150 percent of rmal time:
B19	9. Total transfers-out (within three years) to other institutions:
B20	0. Total transfers to two-year institutions:
B2:	1. Total transfers to four-year institutions:
201 4	Cohort
	tial 2014 cohort, total of first-time, full-time degree/certificate-seeking students:

B13. Of the initial 2014 cohort, how many did not persist and did not graduate for the following reasons: deceased, permanently disabled, service in the armed forces, foreign aid

service of the federal government, or official church missions; total allowable exclusions:
B14. Final 2014 cohort, after adjusting for allowable exclusions (Subtract question B13 from question B12):
B15. Completers of programs of less than two years duration (total):
B16. Completers of programs of less than two years within 150 percent of normal time:
B17. Completers of programs of at least two but less than four years (total):
B18. Completers of programs of at least two but less than four-years within 150 percent of normal time:
B19. Total transfers-out (within three years) to other institutions:
B20. Total transfers to two-year institutions:
B21. Total transfers to four-year institutions:

Retention Rates

Report for the cohort of all full-time, first-time bachelor's (or equivalent) degree-seeking undergraduate students who entered in Fall 2016 (or the preceding summer term). The initial cohort may be adjusted for students who departed for the following reasons: deceased, permanently disabled, service in the armed forces, foreign aid service of the federal government or official church missions. No other adjustments to the initial cohort should be made.

B**22**

For the cohort of all full-time bachelor's (or equivalent) degree-seeking undergraduate students who entered your institution as freshman in Fall 2016 (or the preceding summer term), what percentage was enrolled at your institution as of the date your institution calculates its official enrollment in Fall 2017?

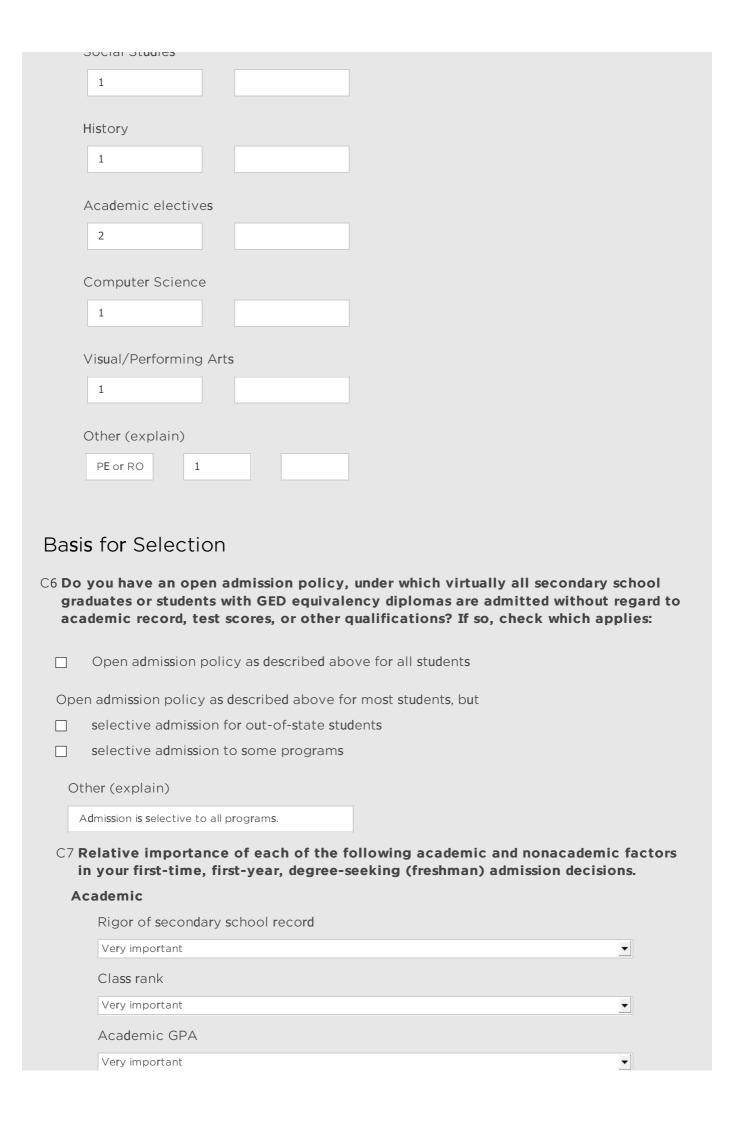
PLEASE NOTE THE FOLLOWING:

- 1) Saving the form does not Lock it. You may return at any time to make changes or update your data.
- 2) Once saved, your data is published directly to our website, usually within 48 hours. No final "Submit" button or procedure is necessary.

	lame:
	Nancy T James
-	Title:
	Research Analyst
-	Phone:
	8646560584
ŀ	mail:
	ntjames@clemson.edu
ar ho dn f c r a	y action, and students who began studies during summer in this cohort. Applicated include only those students who fulfilled the requirements for consideration aission (i.e., who completed actionable applications) and who have been notifience of the following actions: admission, nonadmission, placement on waiting li
ar no dn f c r a nc ns	y action, and students who began studies during summer in this cohort. Applicated include only those students who fulfilled the requirements for consideration hission (i.e., who completed actionable applications) and who have been notified on the following actions: admission, nonadmission, placement on waiting limplication withdrawn (by applicant or institution). Admitted applicants should ude wait-listed students who were subsequently offered admission. Candard field added by The Princeton Review se fill in this field, only if you cannot provide the men/women breakdown.
ar no dn f c r a nc ns ea	y action, and students who began studies during summer in this cohort. Applicated include only those students who fulfilled the requirements for consideration dission (i.e., who completed actionable applications) and who have been notified the following actions: admission, nonadmission, placement on waiting liting plication withdrawn (by applicant or institution). Admitted applicants should use wait-listed students who were subsequently offered admission. Candard field added by The Princeton Review se fill in this field, only if you cannot provide the men/women breakdown.
ar dn f c r a nc ns ea	y action, and students who began studies during summer in this cohort. Applicated include only those students who fulfilled the requirements for consideration hission (i.e., who completed actionable applications) and who have been notified on the following actions: admission, nonadmission, placement on waiting limplication withdrawn (by applicant or institution). Admitted applicants should ude wait-listed students who were subsequently offered admission. Candard field added by The Princeton Review se fill in this field, only if you cannot provide the men/women breakdown.
ar no dn f c r a nc ns ea	sandard field added by The Princeton Review se fill in this field, only if you cannot provide the men/women breakdown. tal first-time, first-year (freshman) men who applied
ar dn f c r a nc ns ea	y action, and students who began studies during summer in this cohort. Applicated include only those students who fulfilled the requirements for consideration dission (i.e., who completed actionable applications) and who have been notified the following actions: admission, nonadmission, placement on waiting list application withdrawn (by applicant or institution). Admitted applicants should use wait-listed students who were subsequently offered admission. Tandard field added by The Princeton Review see fill in this field, only if you cannot provide the men/women breakdown. Tal first-time, first-year (freshman) men who applied
arino dn f c r a ncl ns ea	y action, and students who began studies during summer in this cohort. Applicated include only those students who fulfilled the requirements for consideration hission (i.e., who completed actionable applications) and who have been notified on the following actions: admission, nonadmission, placement on waiting liting plication withdrawn (by applicant or institution). Admitted applicants should use wait-listed students who were subsequently offered admission. Candard field added by The Princeton Review se fill in this field, only if you cannot provide the men/women breakdown. It is a first-time, first-year (freshman) men who applied the first-time, first-year (freshman) women who applied that first-time, first-year (freshman) women who applied the first-year (freshman
arino de	y action, and students who began studies during summer in this cohort. Applicated include only those students who fulfilled the requirements for consideration aliasion (i.e., who completed actionable applications) and who have been notified in the following actions: admission, nonadmission, placement on waiting list application withdrawn (by applicant or institution). Admitted applicants should use wait-listed students who were subsequently offered admission. Candard field added by The Princeton Review se fill in this field, only if you cannot provide the men/women breakdown. Ital first-time, first-year (freshman) men who applied 2,132 Ital first-time, first-year (freshman) women who applied
arino de	y action, and students who began studies during summer in this cohort. Applicated include only those students who fulfilled the requirements for consideration aission (i.e., who completed actionable applications) and who have been notified the following actions: admission, nonadmission, placement on waiting list application withdrawn (by applicant or institution). Admitted applicants should use wait-listed students who were subsequently offered admission. Candard field added by The Princeton Review see fill in this field, only if you cannot provide the men/women breakdown. Ital first-time, first-year (freshman) men who applied 2,132 Ital first-time, first-year (freshman) women who applied
arino dn f co r a co 1: To 1	y action, and students who began studies during summer in this cohort. Applicated include only those students who fulfilled the requirements for consideration hission (i.e., who completed actionable applications) and who have been notification of the following actions: admission, nonadmission, placement on waiting literation withdrawn (by applicant or institution). Admitted applicants should use wait-listed students who were subsequently offered admission. Tandard field added by The Princeton Review see fill in this field, only if you cannot provide the men/women breakdown. Tal first-time, first-year (freshman) men who applied Tal first-time, first-year (freshman) women who applied Tal first-time, first-year (freshman) gender not specified who applied
arino de la composición del composición de la co	y action, and students who began studies during summer in this cohort. Applicated include only those students who fulfilled the requirements for consideration dission (i.e., who completed actionable applications) and who have been notified the following actions: admission, nonadmission, placement on waiting light projection withdrawn (by applicant or institution). Admitted applicants should use wait-listed students who were subsequently offered admission. Candard field added by The Princeton Review se fill in this field, only if you cannot provide the men/women breakdown. It is first-time, first-year (freshman) men who applied It is the first-time, first-year (freshman) women who applied It is the first-time, first-year (freshman) gender not specified who applied Otal first-time, first-year (freshman) who applied
TO	y action, and students who began studies during summer in this cohort. Applicated include only those students who fulfilled the requirements for consideration dission (i.e., who completed actionable applications) and who have been notified the following actions: admission, nonadmission, placement on waiting liting polication withdrawn (by applicant or institution). Admitted applicants should use wait-listed students who were subsequently offered admission. Tandard field added by The Princeton Review see fill in this field, only if you cannot provide the men/women breakdown. Tal first-time, first-year (freshman) men who applied Tal first-time, first-year (freshman) women who applied Tal first-time, first-year (freshman) gender not specified who applied Total first-time, first-year (freshman) who applied
arino de	y action, and students who began studies during summer in this cohort. Applicated include only those students who fulfilled the requirements for consideration hission (i.e., who completed actionable applications) and who have been notified one of the following actions: admission, nonadmission, placement on waiting lipplication withdrawn (by applicant or institution). Admitted applicants should use wait-listed students who were subsequently offered admission. I and ard field added by The Princeton Review see fill in this field, only if you cannot provide the men/women breakdown. I at a first-time, first-year (freshman) men who applied I at a first-time, first-year (freshman) women who applied I at a first-time, first-year (freshman) gender not specified who applied I at a first-time, first-year (freshman) who were admitted

12,380	
otal full-time, first-time, first-year (freshman) men who en	rolled
1,699	
otal part-time, first-time, first-year (freshman) men who e	nrolled
1	
otal full-time, first-time, first-year (freshman) women who	enrolle d
1,947	
otal part-time, first-time , first-year (freshman) women wh	o enrolle d
2	
Total full-time, first-time , first-year (freshman) gender not	specified who enrolled
Total part-time, first-time , first-year (freshman) gender no	t specified who enrolled
otal full-time, first-time , first-year (freshman) who enrolle	d *
3,646	-
otal part-time, first-time , first-year (freshman) who enroll	ad *
3	- C
Freshman wait-listed students (students who met admission requirements but whos contingent on space availability)	e final admission was
(students who met admission requirements but whos	
(students who met admission requirements but whos contingent on space availability)	
(students who met admission requirements but whose contingent on space availability) Do you have a policy of placing students on a waiting list Yes	·?
(students who met admission requirements but whose contingent on space availability) Do you have a policy of placing students on a waiting list Yes	? ▼ admissions:
(students who met admission requirements but whose contingent on space availability) Do you have a policy of placing students on a waiting list Yes yes, please answer the questions below for Fall 2017	? admissions:
(students who met admission requirements but whose contingent on space availability) Do you have a policy of placing students on a waiting list Yes Yes yes, please answer the questions below for Fall 2017 Number of qualified applicants offered a place on waiting	? ▼ admissions:
(students who met admission requirements but whose contingent on space availability) Do you have a policy of placing students on a waiting list Yes yes, please answer the questions below for Fall 2017 Number of qualified applicants offered a place on waiting 2,649	? ▼ admissions:
(students who met admission requirements but whose contingent on space availability) Do you have a policy of placing students on a waiting list Yes yes, please answer the questions below for Fall 2017 Number of qualified applicants offered a place on waiting 2,649 Number accepting a place on the waiting list	? ▼ admissions:
(students who met admission requirements but whose contingent on space availability) Do you have a policy of placing students on a waiting list Yes yes, please answer the questions below for Fall 2017 Number of qualified applicants offered a place on waiting 2,649 Number accepting a place on the waiting list	? admissions:
contingent on space availability) Do you have a policy of placing students on a waiting list Yes yes, please answer the questions below for Fall 2017 Number of qualified applicants offered a place on waiting 2,649 Number accepting a place on the waiting list 924 Number of wait-listed students admitted 876	? admissions:
(students who met admission requirements but whose contingent on space availability) Do you have a policy of placing students on a waiting list Yes yes, please answer the questions below for Fall 2017 Number of qualified applicants offered a place on waiting 2,649 Number accepting a place on the waiting list 924 Number of wait-listed students admitted	? ▼ admissions:

	No		▼
	Do you release that inf	ormation to s cho	ol counselors?
	No		<u> </u>
A d n	ni ss ion Req uir en	nent s	
Ch	gh school completion eck the appropriate gree-seeking entering	box to identify	your high school completion requirement for
\boxtimes	High school diploma i	s required and GE	D i s accepte d
	High school diploma i	s required and GE	D is not accepted
	High school diploma	or equivalent is no	ot required
	Does your institution program for degree-s		mmend a general college preparatory ?
	Require		
	calculating units, plead to Units required Total academic units	ase convert.	valent). If you use a different system for Units recommended
	19		
	English		
	4		
	Mathematics		
	3	4	
	3	4	
	Science		
	3		
		wak la a la la	
	Of these, units that m		
	3	4	
	Foreign language		
	2	3	



	Standardized test scores	
	Very important	_
	Application Essay	
	Considered	✓
	Recommendation(s)	
	Considered	▼
No	on-Academic	
	Interview	
	Not considered	_
	Extracurricular activities	
	Considered	_
	Talent/ability	
	Considered	▼
	Character/personal qualities	
	Not considered	▼
	First Generation	
	Not considered	▼
	Alumni/ae relation	
	Important	▼
	Geographical residence	
	Not considered	▼
	State residency	
	Very important	▼
	Religious affiliation/commitment	
	Not considered	▼
	Racial/ethnic status	
	Not considered	_
	Volunteer work	
	Not considered	•
	Work experience	
	Not considered	✓
	Level of applicant's interest	
	Not considered	-

V		
Yes		
	please select the appropriate boxes below to reflect your institutes for use in admission for Fall 2019.	tion's
	ADMISSIONS	
S	AT or ACT	
F	Require	Ŀ
А	ACT Only	
S	Select	
S	AT only	
S	Select	
S	AT and SAT Subject Tests or ACT	
S	Select	
S	AT Subject Tests only	
S	Select	
fi rs t	f your institution will make use of the ACT in admission decisions for first-t-year, degree-seeking applicants for Fall 2019 please indicate which ONE owing applies (regardless of whether the writing score will be used in the nissions process):	
first foll a d m	t-year, degree-seeking applicants for Fall 2019 please indicate which ONE owing applies (regardless of whether the writing score will be used in the	
first folloadm ACT If you year follows.	t-year, degree-seeking applicants for Fall 2019 please indicate which ONE owing applies (regardless of whether the writing score will be used in the nissions process):	e, firs
first folloadm	t-year, degree-seeking applicants for Fall 2019 please indicate which ONE owing applies (regardless of whether the writing score will be used in the nissions process): T with Writing required our institution will make use of the SAT in admission decisions for first-timer, degree-seeking applicants for Fall 2019 please indicate which ONE of towing applies (regardless of whether the Essay score will be used in the admission decisions.)	e, firs
first folloadm ACT If you year follow pro Selection.	t-year, degree-seeking applicants for Fall 2019 please indicate which ONE owing applies (regardless of whether the writing score will be used in the nissions process): T with Writing required our institution will make use of the SAT in admission decisions for first-timer, degree-seeking applicants for Fall 2019 please indicate which ONE of towing applies (regardless of whether the Essay score will be used in the address):	e, firs he missic
first folloadm ACT If you year follow pro Selection C. Pleall the	t-year, degree-seeking applicants for Fall 2019 please indicate which ONE owing applies (regardless of whether the writing score will be used in the nissions process): T with Writing required our institution will make use of the SAT in admission decisions for first-time, degree-seeking applicants for Fall 2019 please indicate which ONE of the owing applies (regardless of whether the Essay score will be used in the address): ect ease indicate how your institution will use the SAT or ACT writing components.	e, firs he missic
first folloadm ACT If you year follow pro Selection C. Pleall the	t-year, degree-seeking applicants for Fall 2019 please indicate which ONE owing applies (regardless of whether the writing score will be used in the nissions process): T with Writing required our institution will make use of the SAT in admission decisions for first-timer, degree-seeking applicants for Fall 2019 please indicate which ONE of towing applies (regardless of whether the Essay score will be used in the address): ect ease indicate how your institution will use the SAT or ACT writing component at apply: r admission SAT Essay	e, firs he missic
first folloadm ACT If you year follow pro Selection C. Pleall the	t-year, degree-seeking applicants for Fall 2019 please indicate which ONE owing applies (regardless of whether the writing score will be used in the nissions process): T with Writing required our institution will make use of the SAT in admission decisions for first-timer, degree-seeking applicants for Fall 2019 please indicate which ONE of towing applies (regardless of whether the Essay score will be used in the address): eet ease indicate how your institution will use the SAT or ACT writing component apply: r admission	e, firs he missic
first folloadm ACT If yea follopro Selection C. Pleall that For	t-year, degree-seeking applicants for Fall 2019 please indicate which ONE owing applies (regardless of whether the writing score will be used in the nissions process): T with Writing required our institution will make use of the SAT in admission decisions for first-timer, degree-seeking applicants for Fall 2019 please indicate which ONE of towing applies (regardless of whether the Essay score will be used in the address): ect ease indicate how your institution will use the SAT or ACT writing component at apply: r admission SAT Essay	e, firs he missic
first folloadm ACT If yea follopro Selection C. Pleall that For	t-year, degree-seeking applicants for Fall 2019 please indicate which ONE owing applies (regardless of whether the writing score will be used in the nissions process): T with Writing required our institution will make use of the SAT in admission decisions for first-timer, degree-seeking applicants for Fall 2019 please indicate which ONE of towing applies (regardless of whether the Essay score will be used in the address): ect ease indicate how your institution will use the SAT or ACT writing component apply: r admission SAT Essay ACT Essay	e, firs he missic
first folloadm ACT If yea follopro Selection C. Pleall that For	t-year, degree-seeking applicants for Fall 2019 please indicate which ONE owing applies (regardless of whether the writing score will be used in the nissions process): T with Writing required our institution will make use of the SAT in admission decisions for first-time, degree-seeking applicants for Fall 2019 please indicate which ONE of the owing applies (regardless of whether the Essay score will be used in the address): eact ease indicate how your institution will use the SAT or ACT writing component apply: r admission SAT Essay ACT Essay	e, firs he missic
first folloadm ACT If you year follow pro Selection For For For For For For For For For For For For For For For For For For For For For For For For For For For For For For For For For For	t-year, degree-seeking applicants for Fall 2019 please indicate which ONE owing applies (regardless of whether the writing score will be used in the nissions process): T with Writing required our institution will make use of the SAT in admission decisions for first-time, degree-seeking applicants for Fall 2019 please indicate which ONE of towing applies (regardless of whether the Essay score will be used in the address): ect ease indicate how your institution will use the SAT or ACT writing component apply: r admission SAT Essay ACT Essay r placement SAT Essay	e, firs he missic
first folloadm ACT If you year follow pro Selection For For For For For For For For For For For For For For For For For For For For For For For For For For For For For For For For For For	t-year, degree-seeking applicants for Fall 2019 please indicate which ONE owing applies (regardless of whether the writing score will be used in the nissions process): T with Writing required our institution will make use of the SAT in admission decisions for first-time, degree-seeking applicants for Fall 2019 please indicate which ONE of towing applies (regardless of whether the Essay score will be used in the address): ease indicate how your institution will use the SAT or ACT writing component apply: r admission SAT Essay ACT Essay ACT Essay ACT Essay	e, firs he missic

In place of an application of

	In pi	ace or an application essay
		SAT Essay
		ACT Essay
	As a	validity check on the application essay
		SAT Essay
		ACT Essay
	No c	ollege policy a s of no w
		SAT Essay
		ACT Essay
	Notu	sing essay component
	\boxtimes	SAT Essay
	\boxtimes	ACT Essay
	In ad vising	dition, does your institution use applicants' test scores for academic ?
	Select	<u></u>
	E. Lat	rest date by which SAT or ACT scores must be received for fall-term admission:
	04/3	0
	Lates	t date by which SAT Subject Tests scores must be received for fall-term ssion:
	□ If r	necessary, use this space to clarify your test policies (e.g. if tests are
		nmended for some students, or if tests are not required of some students):
	Dlas	
_		se indicate which tests your institution uses for placement (e.g., state tests): AT
L	_	CT
	_	
L		AT Subject Tests
	-	LEP
	_	estitutional Exam
\boxtimes] 11	istitutional Exam
	State	Exam (specify):
	SC	

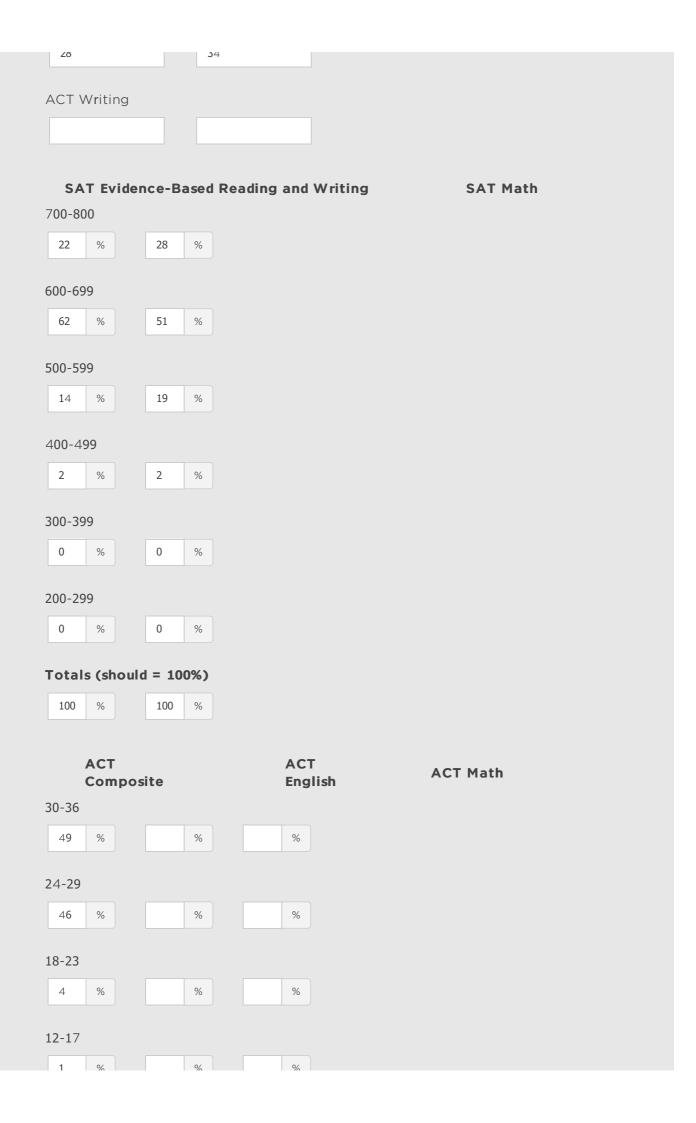
Provide information for ALL enrolled, degree-seeking, full-time and part-time, first-time, first-year (freshman) students enrolled in Fall 2017, including students who began studies during summer, international students/nonresident aliens, and students admitted under special arrangements.

C9 Percent and number of first-time, first-year (freshman) students enrolled in Fall 2017 who submitted national standardized (SAT/ACT) test scores.

Include information for ALL enrolled, degree-seeking, first-time, first-year (freshman) students who submitted test scores. Do not include partial test scores (e.g. mathematics scores but not critical reading for a category of students) or combine other standardized test results (such as TOEFL) in this item. Do not convert SAT scores to ACT scores and vice versa. Do convert Old SAT scores to New SAT scores using the College Board's concordance tools and tables.

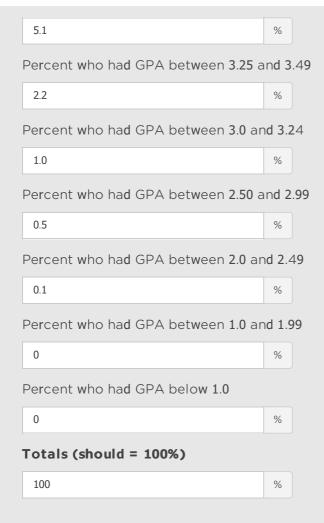
The 25th percentile is the score that 25 percent scored at or below; the 75th percentile score is the one that 25 percent scored at or above.

percentile score is t	he one that 25 perce	nt scored at or above.	
Percent submitting S.	AT scores		
39			
Percent submitting A	CT scores		
61			
Number submitting S	AT scores		
1,441			
Number submitting A	CT scores		
2,209			
25th percen	itile	75th percentile	
SAT Evidence-Base	ed Reading and Writing		
620	690		
SAT Math			
600	700		
SAT Ess ay			
ACT Composite			
27	31		
ACT Math			
26	30		
ACT			
ACT English			
20	2.4		



	6-11		
	0 % %	%	
	below 6		
	0 % %	%	
	Totals (should = 100%)		
	100 %	%	
:10	high school class rank within eac	h o	ime, first-year (freshman) students who had f the following ranges (report information bllected high school rank information).
	Percent in top tenth of high school g	ıradu	uating cla ss
	62	%	
	Percent in top quarter of high school	gra	duating class
	91	%	
Γοί	o half + bottom half = 100%		
, 0,	Percent in top half of high school gra	adua	ting cla ss
	99	%	
	Percent in bottom half of high school	l gra	a du ating cla ss
	1	%	
	Totals (should = 100%)		
	100	%	
	Percent in bottom quarter of high sc	hool	graduating class
	0.2	%	
	Percent of total first-time, first-year class rank:	(fres	hman) students who submitted high school
	72	%	
11	students who had high school gra	de-	eeking, first-time, first-year (freshman) point averages within each of the following rmation only for those students from whom
	Percent who had GPA of 3.75 or high	er	
	91.1	%	

Percent who had GPA between 3.50 and 3.74



C12

Average high school GPA of all degree-seeking, first-time, first year (freshman) students who submitted GPA:

4.0

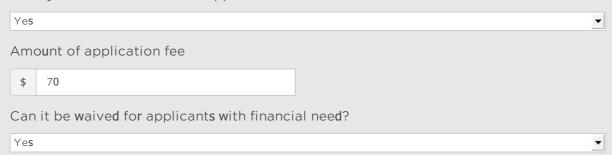
Percent of total first-time, first-year (freshman) students who submitted high school GPA:

100 %

Admission Policies

C13 Application Fee

Does your institution have an application fee?



If you have an application fee and an on-line application option, please indicate policy for students who apply on-line:

Free:	
Select	<u> </u>
Reduced:	
Select	<u> </u>
Can on-line application fee be waived for applicants with	h financial need?
Yes	<u>•</u>
Application Closing Date	
Does your institution have an application closing date?	
Yes	<u>×</u>
Application closing date (Fall):	
05/01	
Priority d ate:	
12/01	
5 Are first-time, first-year students accepted for terms ot	her than the fall?
	her than the fall?
es	
Notification to applicants of admission decision se	
Notification to applicants of admission decision se On a rolling basis beginning (date):	
Notification to applicants of admission decision se	
Notification to applicants of admission decision se On a rolling basis beginning (date): 2/15	
Notification to applicants of admission decision se On a rolling basis beginning (date): 2/15	
Notification to applicants of admission decision se On a rolling basis beginning (date): 2/15 By (date):	
Notification to applicants of admission decision se On a rolling basis beginning (date): 2/15 By (date):	
Notification to applicants of admission decision se On a rolling basis beginning (date): 2/15 By (date): Other:	nt (fill in one only)
Notification to applicants of admission decision see On a rolling basis beginning (date): 2/15 By (date): Other: Reply policy for admitted applicants (fill in one or	nt (fill in one only)
Notification to applicants of admission decision see On a rolling basis beginning (date): 2/15 By (date): Other: Reply policy for admitted applicants (fill in one of Must reply by (date):	nt (fill in one only)
Notification to applicants of admission decision see On a rolling basis beginning (date): 2/15 By (date): Other: Reply policy for admitted applicants (fill in one or	nt (fill in one only)
Notification to applicants of admission decision see On a rolling basis beginning (date): 2/15 By (date): Other: Reply policy for admitted applicants (fill in one of Must reply by (date):	nt (fill in one only)
Notification to applicants of admission decision see On a rolling basis beginning (date): 2/15 By (date): Other: Reply policy for admitted applicants (fill in one of Must reply by (date):	nt (fill in one only)
Notification to applicants of admission decision see On a rolling basis beginning (date): 2/15 By (date): Other: Reply policy for admitted applicants (fill in one of Must reply by (date): 05/01 No set date	nt (fill in one only)
By (date): Other: Reply policy for admitted applicants (fill in one or Must reply by (date): 05/01	nt (fill in one only)

Deadline for housing deposit (MMDD):
Amount of housing deposit:
\$ 100.00
Refundable if student does not enroll?
No
C18 Deferred admission:
Does your institution allow students to postpone enrollment after admission?
No
If yes, maximum period of postponement:
C19 Early admission of high school students:
Does your institution allow high school students to enroll as full-time, first-time, first-year (freshman) students one year or more before high school graduation?
No 🔻
Early Decision and Early Action Plans 221 Early decision Does your institution offer an early decision plan (an admission plan that permits students to apply and be notified of an admission decision well in advance of the regular notification date and that asks students to commit to attending if accepted) for first-time first-year (freshman) applicants for Fall enrollment?
No
If "yes," please complete the following:
First or only early decision plan closing date:
First or only early decision plan notification date:
Other early decision plan closing date:
Other early decision plan notification date:

For the Fall 2017 entering class:

Number of applicants admitted under early decision plan: Please provide significant details about your early decision plan. Do you have a nonbinding early action plan whereby students are notified of an admission decision well in advance of the regular notification date but do not have to commit to attending your college? No If "yes," please complete the following: Early action closing date: Early action notification date: Early action plan a "restrictive" plan under which you limit students from applying to other early plans? Select Early action II closing date: Early action II notification date: Early action II notification date: I Saving the form does not Lock it. You may return at any time to make changes or update your data. 2) Once saved, your data is published directly to our website, usually within 48 hours. No final "submit" button or procedure is necessary. I certify that the data contained in this form are accurate, correct, and up-to-date. Name: Name: Research Analyst Phone: Research Analyst Phone:		Number of early decision applications received by your institution:
Please provide significant details about your early decision plan. C22 Early action: Do you have a nonbinding early action plan whereby students are notified of an admission decision well in advance of the regular notification date but do not have to commit to attending your college? No If "yes," please complete the following: Early action closing date: Early action notification date: Is your early action plan a "restrictive" plan under which you limit students from applying to other early plans? Select Early action II closing date: Early action II notification date: PLEASE NOTE THE FOLLOWING: 1) Saving the form does not Lock it. You may return at any time to make changes or update your data. 2) Once saved, your data is published directly to our website, usually within 48 hours. No final "submit" button or procedure is necessary. I certify that the data contained in this form are accurate, correct, and up-to-date. Name: Name: Name: Research Analyst Phone:		
C22 Early action: Do you have a nonbinding early action plan whereby students are notified of an admission decision well in advance of the regular notification date but do not have to commit to attending your college? No If "yes," please complete the following: Early action closing date: Early action notification date: Is your early action plan a "restrictive" plan under which you limit students from applying to other early plans? Select Early action II closing date: Early action II notification date: PLEASE NOTE THE FOLLOWING: 1) Saving the form does not Lock it. You may return at any time to make changes or update your data. 2) Once saved, your data is published directly to our website, usually within 48 hours. No final "Submit" button or procedure is necessary. I certify that the data contained in this form are accurate, correct, and up-to-date. Name: Name: Nancy T James Title: Research Analyst Phone:		Number of applicants admitted under early decision plan:
C22 Early action: Do you have a nonbinding early action plan whereby students are notified of an admission decision well in advance of the regular notification date but do not have to commit to attending your college? No If "yes," please complete the following: Early action closing date: Early action notification date: Is your early action plan a "restrictive" plan under which you limit students from applying to other early plans? Select Early action II closing date: Early action II notification date: PLEASE NOTE THE FOLLOWING: 1) Saving the form does not Lock it. You may return at any time to make changes or update your data. 2) Once saved, your data is published directly to our website, usually within 48 hours. No final "Submit" button or procedure is necessary. I certify that the data contained in this form are accurate, correct, and up-to-date. Name: Name: Nancy T James Title: Research Analyst Phone:		
Do you have a nonbinding early action plan whereby students are notified of an admission decision well in advance of the regular notification date but do not have to commit to attending your college? No If "yes," please complete the following: Early action closing date: Early action notification date: Is your early action plan a "restrictive" plan under which you limit students from applying to other early plans? Select Early action II closing date: Early action II notification date: Early action II notification date: 1) Saving the form does not Lock it. You may return at any time to make changes or update your data. 2) Once saved, your data is published directly to our website, usually within 48 hours. No final "Submit" button or procedure is necessary. I certify that the data contained in this form are accurate, correct, and up-to-date. Name: Name: Name: Name: Research Analyst Phone:		Please provide significant details about your early decision plan.
Do you have a nonbinding early action plan whereby students are notified of an admission decision well in advance of the regular notification date but do not have to commit to attending your college? No If "yes," please complete the following: Early action closing date: Early action notification date: Is your early action plan a "restrictive" plan under which you limit students from applying to other early plans? Select Early action II closing date: Early action II notification date: Early action II notification date: 1) Saving the form does not Lock it. You may return at any time to make changes or update your data. 2) Once saved, your data is published directly to our website, usually within 48 hours. No final "Submit" button or procedure is necessary. I certify that the data contained in this form are accurate, correct, and up-to-date. Name: Name: Name: Name: Research Analyst Phone:		
admission decision well in advance of the regular notification date but do not have to commit to attending your college? No If "yes," please complete the following: Early action closing date: Early action notification date: Is your early action plan a "restrictive" plan under which you limit students from applying to other early plans? Select Early action II closing date: Early action II notification date: PLEASE NOTE THE FOLLOWING: 1) Saving the form does not Lock it. You may return at any time to make changes or update your data. 2) Once saved, your data is published directly to our website, usually within 48 hours. No final "Submit" button or procedure is necessary. I certify that the data contained in this form are accurate, correct, and up-to-date. Name: Name: Name: Research Analyst Phone:	C22	Early action:
Early action closing date: Early action notification date: Is your early action plan a "restrictive" plan under which you limit students from applying to other early plans? Select Early action II closing date: Early action II notification date: PLEASE NOTE THE FOLLOWING: 1) Saving the form does not Lock it. You may return at any time to make changes or update your data. 2) Once saved, your data is published directly to our website, usually within 48 hours. No final "Submit" button or procedure is necessary. I certify that the data contained in this form are accurate, correct, and up-to-date. Name: Nancy T James Title: Research Analyst Phone:		admission decision well in advance of the regular notification date but do not have to
Early action notification date: Early action notification date: Is your early action plan a "restrictive" plan under which you limit students from applying to other early plans? Select Early action II closing date: Early action II notification date: PLEASE NOTE THE FOLLOWING: 1) Saving the form does not Lock it. You may return at any time to make changes or update your data. 2) Once saved, your data is published directly to our website, usually within 48 hours. No final "Submit" button or procedure is necessary. I certify that the data contained in this form are accurate, correct, and up-to-date. Name: Nancy T James Title: Research Analyst Phone:		No
Early action notification date: Early action notification date: Is your early action plan a "restrictive" plan under which you limit students from applying to other early plans? Select Early action II closing date: Early action II notification date: PLEASE NOTE THE FOLLOWING: 1) Saving the form does not Lock it. You may return at any time to make changes or update your data. 2) Once saved, your data is published directly to our website, usually within 48 hours. No final "Submit" button or procedure is necessary. I certify that the data contained in this form are accurate, correct, and up-to-date. Name: Nancy T James Title: Research Analyst Phone:	If '	'ves." please complete the following:
Early action notification date: Is your early action plan a "restrictive" plan under which you limit students from applying to other early plans? Select Early action II closing date: Early action II notification date: PLEASE NOTE THE FOLLOWING: 1) Saving the form does not Lock it. You may return at any time to make changes or update your data. 2) Once saved, your data is published directly to our website, usually within 48 hours. No final "Submit" button or procedure is necessary. I certify that the data contained in this form are accurate, correct, and up-to-date. Name: Nancy T James Title: Research Analyst Phone:		
Is your early action plan a "restrictive" plan under which you limit students from applying to other early plans? Select Early action II closing date: Early action II notification date: PLEASE NOTE THE FOLLOWING: 1) Saving the form does not Lock it. You may return at any time to make changes or update your data. 2) Once saved, your data is published directly to our website, usually within 48 hours. No final "Submit" button or procedure is necessary. I certify that the data contained in this form are accurate, correct, and up-to-date. Name: Nancy T James Title: Research Analyst Phone:		
Is your early action plan a "restrictive" plan under which you limit students from applying to other early plans? Select Early action II closing date: Early action II notification date: PLEASE NOTE THE FOLLOWING: 1) Saving the form does not Lock it. You may return at any time to make changes or update your data. 2) Once saved, your data is published directly to our website, usually within 48 hours. No final "Submit" button or procedure is necessary. I certify that the data contained in this form are accurate, correct, and up-to-date. Name: Nancy T James Title: Research Analyst Phone:		Farly action notification date:
applying to other early plans? Select Early action II closing date: Early action II notification date: PLEASE NOTE THE FOLLOWING: 1) Saving the form does not Lock it. You may return at any time to make changes or update your data. 2) Once saved, your data is published directly to our website, usually within 48 hours. No final "Submit" button or procedure is necessary. I certify that the data contained in this form are accurate, correct, and up-to-date. Name: Name: Research Analyst Phone:		Early detroit notification date.
applying to other early plans? Select Early action II closing date: Early action II notification date: PLEASE NOTE THE FOLLOWING: 1) Saving the form does not Lock it. You may return at any time to make changes or update your data. 2) Once saved, your data is published directly to our website, usually within 48 hours. No final "Submit" button or procedure is necessary. I certify that the data contained in this form are accurate, correct, and up-to-date. Name: Name: Research Analyst Phone:		
Early action II closing date: Early action II notification date: PLEASE NOTE THE FOLLOWING: 1) Saving the form does not Lock it. You may return at any time to make changes or update your data. 2) Once saved, your data is published directly to our website, usually within 48 hours. No final "Submit" button or procedure is necessary. I certify that the data contained in this form are accurate, correct, and up-to-date. Name: Nancy T James Title: Research Analyst Phone:		
Early action II notification date: PLEASE NOTE THE FOLLOWING: 1) Saving the form does not Lock it. You may return at any time to make changes or update your data. 2) Once saved, your data is published directly to our website, usually within 48 hours. No final "Submit" button or procedure is necessary. I certify that the data contained in this form are accurate, correct, and up-to-date. Name: Name: Nancy T James Title: Research Analyst Phone:		Select
PLEASE NOTE THE FOLLOWING: 1) Saving the form does not Lock it. You may return at any time to make changes or update your data. 2) Once saved, your data is published directly to our website, usually within 48 hours. No final "Submit" button or procedure is necessary. I certify that the data contained in this form are accurate, correct, and up-to-date. Name: Nancy T James Title: Research Analyst Phone:		Early action II closing date:
PLEASE NOTE THE FOLLOWING: 1) Saving the form does not Lock it. You may return at any time to make changes or update your data. 2) Once saved, your data is published directly to our website, usually within 48 hours. No final "Submit" button or procedure is necessary. I certify that the data contained in this form are accurate, correct, and up-to-date. Name: Nancy T James Title: Research Analyst Phone:		
1) Saving the form does not Lock it. You may return at any time to make changes or update your data. 2) Once saved, your data is published directly to our website, usually within 48 hours. No final "Submit" button or procedure is necessary. I certify that the data contained in this form are accurate, correct, and up-to-date. Name: Nancy T James Title: Research Analyst Phone:		Early action II notification date:
1) Saving the form does not Lock it. You may return at any time to make changes or update your data. 2) Once saved, your data is published directly to our website, usually within 48 hours. No final "Submit" button or procedure is necessary. I certify that the data contained in this form are accurate, correct, and up-to-date. Name: Nancy T James Title: Research Analyst Phone:		
1) Saving the form does not Lock it. You may return at any time to make changes or update your data. 2) Once saved, your data is published directly to our website, usually within 48 hours. No final "Submit" button or procedure is necessary. I certify that the data contained in this form are accurate, correct, and up-to-date. Name: Nancy T James Title: Research Analyst Phone:	D.I.	FACE NOTE THE FOLLOWING.
2) Once saved, your data is published directly to our website, usually within 48 hours. No final "Submit" button or procedure is necessary. I certify that the data contained in this form are accurate, correct, and up-to-date. Name: Nancy T James Title: Research Analyst Phone:	1) 9	Saving the form does not Lock it. You may return at any time to make changes
hours. No final "Submit" button or procedure is necessary. I certify that the data contained in this form are accurate, correct, and up-to-date. Name: Nancy T James Title: Research Analyst Phone:		
Name: Nancy T James Title: Research Analyst Phone:	hou	ırs. No final "Submit" button or procedure is necessary.
Title: Research Analyst Phone:	- 0	
Research Analyst Phone:		Nancy T James
Research Analyst Phone:		Title:
Phone:		
		8646560584

	Email:	
	ntjames@clemson.edu	
Fall	Applicants	
D 1		
	oes your institution enroll transfer students? (If no, please skip to Section E)	
Ye	es	-]
	yes, may transfer students earn advanced standing credit by transferring credits earned om course work completed at other colleges/universities?	
Ye	es	.]
D2 F	Provide the number of students who applied, were admitted, and enrolled as	
C	degree-seeking transfer students in Fall 2017.	
	Applicants Admitted Applicants Enrolled Applicants Men	
	Men	
	Women	
	Total	
	3.218 2.069 1.572	
	3,210	
App	olication for Admi ss ion	
)3 Ind	dicate terms for which transfers may enroll:	
	Fall	
	Winter	
\boxtimes	Spring	
	Summer	
	4 Must a transfer applicant have a minimum number of credits completed or else must oply as an entering freshman?	
Ye	es	.]
If	yes, what is the minimum number of credits and the unit of measure?	
	30	
D5 I	Indicate all items required of transfer students to apply for admission:	
	High school transcript	

College transc	cript(s)			
Required of All				<u> </u>
Essay or perso	nal s tatement			
Not Required				<u> </u>
Interview				
Not Required				<u> </u>
Standardized t	est score			
Required of Som	ıe			
Statement of	good standing	from prior instit	tution(s)	
Required of Som				▼ 1
on a 4. 0 s cale):)7 If a minimum c	ollege gra d e p	oint average is	required of tran s fer a _l	pplicants, s pecify (on
4.0 scale):				
2.5				
	application req	juirements speci	fic to transfer applica	ants:
Transfer students approximately completed Freshman Mathematics, Science enrolling at Clemson. Transfer students neer	olying should have n level coursework i e and English prior	in to	fic to transfer applica	ants:
Transfer students apprompleted Freshman Mathematics, Science enrolling at Clemson. Transfer students need to be considered to	olying should have a level coursework is a and English prior and to have completed to have completed priority, closs. If applicat	ted 30 vesing, notifications are review	ion, and candidate wed on a continuou	reply dates for
Transfer students apprompleted Freshman Mathematics, Science enrolling at Clemson. Transfer students need to be a check in the control of transfer student place a check in the control of	olying should have a level coursework is e and English prior and to have complete the priority, closs. If applicate mark in the "I	in to ted 30 vesing, notificate ions are review Rolling admiss Closing	ion, and candidate wed on a continuou ion" column. Notification	reply dates for us or rolling basis, Reply
Transfer students apprompleted Freshman Mathematics, Science enrolling at Clemson. Transfer students need to be a check in the control of transfer student place a check in the control of	olying should have a level coursework is and English prior and to have completed to	in to ted 30 vesing, notificate ions are review Rolling admiss Closing	ion, and candidate wed on a continuou ion" column. Notification	reply dates for is or rolling basis, Reply
Transfer students approached Freshman Mathematics, Science enrolling at Clemson. Transfer students need List application transfer student place a check in the control of t	olying should have a level coursework in level coursework in early and English prior and to have complete an priority, closs. If applicate mark in the "I Priority Date	in to ted 30 vesing, notificate ions are review Rolling admiss Closing	ion, and candidate wed on a continuou ion" column. Notification	reply dates for us or rolling basis, Reply
Transfer students apprompleted Freshman Mathematics, Science enrolling at Clemson. Transfer students need to be a check of the state of	olying should have a level coursework in level coursework in early and English prior and to have complete an priority, closs. If applicate mark in the "I Priority Date	in to ted 30 vesing, notificate ions are review Rolling admiss Closing	ion, and candidate wed on a continuou ion" column. Notification	reply dates for us or rolling basis, Reply
Transfer students apprompleted Freshman Mathematics, Science enrolling at Clemson. Transfer students need to the control of transfer student place a check in Fall Rolling Administration of the control of the control of transfer student place a check in Rolling Administration of the control of transfer student place a check in Fall Rolling Administration of the control of the control of transfer student place a check in Fall Rolling Administration of the control of th	olying should have a level coursework in level coursework in early and English prior and to have complete an priority, closs. If applicate mark in the "I Priority Date	in to ted 30 vesing, notificate ions are review Rolling admiss Closing	ion, and candidate wed on a continuou ion" column. Notification	reply dates for us or rolling basis, Reply

Spring	
12/01	
□ Rolling Admission	
Summer	
☐ Rolling Admission	
	n policy, if reported, apply to transfer students?
No	_
D11 Describe additional requ	uirements for transfer admission, if applicable:
Tran s fer Cre d it Polici	es
012	
Report the lowest letter grade	de earned for any course that may be transferred for credit:
С	
D13	Hall Tons
Number	Unit Type
institution:	lits or courses that may be transferred from a two-year
D14 Number	Unit Type
	lits or courses that may be transferred from a four-year
modification.	
D15 Minimum number of creassociate degree:	edits that transfers must complete at your institution to earn an
D16 Minimum number of cre	edits that transfers must complete at your institution to earn a

bachelor's degree:

	<u>~</u>	
	37	
D	17 Describe other transfer credit policies:	
	37 of the last 43 hours must be completed in residence.	
1) 9 or (2) 0 hou	update your data. Once saved, your data is published dire urs. No final "Submit" button or proced	
	Name:	
	Nancy T James	
	Title:	
	Research Analyst	
	Phone:	
	864-656-0584	
	Email:	
	ntjames@clemson.edu	
1 Ide	ecial study options: entify those programs available at you finitions.	r institution. Refer to the glossary for
	Accelerated program	
\boxtimes	Cooperative education program	
	Distance learning	
	Double major	
\boxtimes	Dual enrollment	
	English as a Second Language (ESL)	
	Exchange student program (domestic)	
	External degree program	
	Honors program	
	* 1	
	Independent study	
	Cross-registration	
	Cross-registration Internships	
	Cross-registration	

Teacher certification program Weekend college Other (please specify) f you selected Other please specify: We have an RN to BSN program located in Greenville, SC. This is an off-campus degree program for students that have a 2 year degree in Nursing and an RN. eas in which all or most dents are required to mplete some course work or to graduation: Arts/fine arts
Other (please specify) f you selected Other please specify: We have an RN to BSN program located in Greenville, SC. This is an off-campus degree program for students that have a 2 year degree in Nursing and an RN. eas in which all or most dents are required to mplete some course work or to graduation:
f you selected Other please specify: We have an RN to BSN program located in Greenville, SC. This is an off-campus degree program for students that have a 2 year degree in Nursing and an RN. eas in which all or most dents are required to mplete some course work or to graduation:
We have an RN to BSN program located in Greenville, SC. This is an off-campus degree program for students that have a 2 year degree in Nursing and an RN. eas in which all or most dents are required to mplete some course work or to graduation:
Greenville, SC. This is an off-campus degree program for students that have a 2 year degree in Nursing and an RN. eas in which all or most dents are required to mplete some course work or to graduation:
Greenville, SC. This is an off-campus degree program for students that have a 2 year degree in Nursing and an RN. eas in which all or most dents are required to mplete some course work or to graduation:
dents are required to mplete some course work or to graduation:
Arts/fine arts
Computer literacy
English (including composition)
Foreign languages
History
Humanities
Mathematics
Philosophy
Sciences (biological or physical)
Social science
Other (please specify)
f you selected Other please specify:
Each major has its own specific requirements for graduation.
nfirmation:

PLEASE NOTE THE FOLLOWING:

- 1) Saving the form does not Lock it. You may return at any time to make changes or update your data.
- 2) Once saved, your data is published directly to our website, usually within 48 hours. No final "Submit" button or procedure is necessary.

I certify that the data contained in this form are accurate, correct, and up-to-date.

⋈ Study abroad

Marrie.			
Nancy T	Jame s		
Title:			
	n Analy s t		
Phone:			
864-656-	0584		
Email:			
	@clem s on.e du		
nrollmen	ıt		
		imes, first-ye	rear (freshman) degree-seeking students and all
		graduates en ear (freshma	nrolled in Fall 2017 who fit the following categories: an) students Undergraduates
Percent wh	o are from	out of s tate (e	excl ud e international/nonresident aliens from the
numerator	and denomi	nator)	
41	%	34	%
Percent of	men who jo	in fraternitie s	
9	%	10	%
Domoont of	wa ma a na waba	ioin governitio	
17	women who	join sororities	%
17	70	13	
Percent wh	no live in col	lege-owned, -	-operated, or -affiliated housing
98	%	41	%
Percent wh	no live off ca	ampus or com	nmute
2	%	59	%
Percent of	students ago	e 25 and older	r
0	%	4	%
Average ag	ge of f u ll-tin	ne stud ent s	
18		20	
	ge of all s tud	dents (full- and	d part-time)
18		20	

Activities offered

☐ At cooperating institutions (name):

AC	ctivities offered
F2 I 0	dentify those programs available at your institution
\boxtimes	Choral groups
\boxtimes	Marching band
\boxtimes	Student government
\boxtimes	Concert band
\boxtimes	Music ensembles
\boxtimes	Student newspaper
\boxtimes	Dance
	Musical theater
	Student-run film society
\boxtimes	Drama/theater
	Opera
	Symphony orchestra
\boxtimes	Jazz band
\boxtimes	Pep ban d
\boxtimes	Television station
\boxtimes	Literary magazine
\boxtimes	Radio station
\boxtimes	Yearbook
	Campus Ministries
	International Student Organization
	Model UN
RC	DTC
	program offered in cooperation with Reserve Officer's Training Corps) rmy ROTC is offered:
	On campus
	At cooperating institutions (name):
Na	avy ROTC is offered:
	On campus

Ai	r Force ROTC is offered:	
	On campus	
	At cooperating institutions (name):	
Но	us ing	
	heck all types of college-owned, -ope ndergraduates at your institution	rated, or -affiliated housing available for
	Coed dorms	
	Special housing for disabled student	
\boxtimes	Men's dorms	
\boxtimes	Special housing for international studen	ts
	Women's dorms	
\boxtimes	Fraternity/sorority housing	
	Apartments for married students	
	Cooperative housing	
\boxtimes	Apartments for single students	
\boxtimes	Other (please specify)	
\boxtimes	Wellness housing	
\boxtimes	Theme housing	
Ι	if you selected Other please specify:	
	Learning- living communities.	
1)	LEASE NOTE THE FOLLOWING: Saving the form does not Lock it. You	ı may return at any time to make changes

- 2) Once saved, your data is published directly to our website, usually within 48 hours. No final "Submit" button or procedure is necessary.

I certify that the data contained in this form are accurate, correct, and up-to-date.

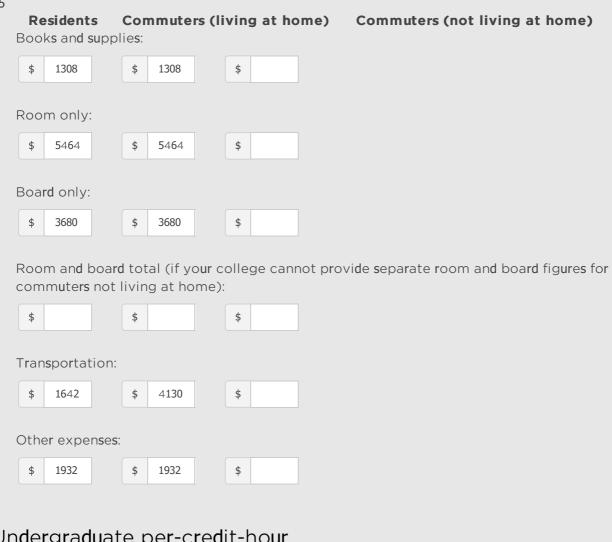
Name:

Nancy T James	
Title:	
Research Analyst	
Phone:	
864-656-0584	
Email:	
ntjames@clemson.edu	
Annual Expenses	
Provide 2018-2019 academic year costs for the following categories that are applications and the state of the	ble
to your institution. Please provide the URL of your institution's net price calculator.	
ricuse provide the one or your institutions het price calculator.	
□ Check here if your institution's 2018-2019 academic year costs are not available at this time	
☐ Check here if you are providing 2017-2018 tuition until 2018-2019 costs are available	
and provide an approximate date (i.e., month/day) when your institution's final 2018-2019 academic year costs will be available:	
07/29	
Undergraduate full-time tuition, required fees, room and board	
G1 List the typical tuition, required fees, and room and board for a full-time undergraduate student for the FULL 2018-2019 academic year (30 semester or 45 quarter hours for institutions that derive annual tuition by multiplying credit hour by number of credits). A full academic year refers to the period of time generally extending from September to June; usually equated to two semesters or trimester three quarters, or the period covered by a four-one-four plan. Room and board is defined as double occupancy and 19 meals per week or the maximum meal plan. Required fees include only charges that all full-time students must pay that are No included in tuition (e.g., registration, health, or activity fees.) Do NOT include optional fees (e.g., parking, laboratory use).	·s,
First-Year Undergraduates	
PRIVATE INSTITUTIONS Tuition:	
PUBLIC INSTITUTIONS Tuition: (in-district)	

7	Þ					
In-state: (out-of-dis	trict)					
\$ 13186	\$	13186				
Out-of-state:						
\$ 32738	\$	32738				
NONRESIDENT ALIE	NS Tuitio	on:				
\$	\$					
REQUIRED FEES:						
	.	1132				
\$ 1132	\$	1132				
ROOM AND BOARD	D: (on-ca	mpus)				
\$	\$					
ROOM ONLY: (on-c	amp us)					
	\$	5464				
\$ 5464	4	3404				
·						
BOARD ONLY: (on-	campus	meal plan)				
·						
BOARD ONLY: (on- \$ 3680	campus \$	meal plan) 3680	your college c	cannot provi	ide separa	ate
BOARD ONLY: (on- \$ 3680 Comprehensive tuit	campus \$	meal plan) 3680	your college c	cannot provi	i d e separa	ite
BOARD ONLY: (on- \$ 3680 Comprehensive tuit	campus \$	meal plan) 3680	your college c	cannot provi	ide separa	nte
\$ 3680 Comprehensive tuit tuition/room/board	campus \$	meal plan) 3680	your college c	cannot provi	ide separa	ate
\$ 3680 Comprehensive tuit tuition/room/board	campus \$	meal plan) 3680	your college c	cannot provi	ide separa	ate
BOARD ONLY: (on- \$ 3680 Comprehensive tuit tuition/room/board \$ Other:	tion/roord/fees):	meal plan) 3680 m/board fee (if				
\$ 3680 Comprehensive tuit tuition/room/board \$ Other:	tion/roord/fees):	meal plan) 3680 m/board fee (if				
BOARD ONLY: (on- \$ 3680 Comprehensive tuit tuition/room/board	tion/roord/fees):	meal plan) 3680 m/board fee (if				
\$ 3680 Comprehensive tuit cuition/room/board \$ Other: G2 Number of credit	tion/room d/fees):	meal plan) 3680 m/board fee (if	n take for the s	stated full-ti	me t u itior	
\$ 3680 Comprehensive tuit ruition/room/board \$ Other: G2 Number of credit Min 12	tion/room d/fees):	meal plan) 3680 m/board fee (if	n take for the s	stated full-ti	me t u itior	n
\$ 3680 Comprehensive tuit ruition/room/board \$ Other: Min 12 G3 Do tuition and feel No	tion/room d/fees):	meal plan) 3680 m/board fee (if	n take for the s	stated full-ti nore, junior, s	me t u itior	
\$ 3680 Comprehensive tuit tuition/room/board \$ Other:	tion/room d/fees):	meal plan) 3680 m/board fee (if	n take for the s	stated full-ti nore, junior, s	me t u itior	n

Provide the estimated expenses for a typical full-time undergraduate student.

G5



Undergraduate per-credit-hour charges (tuition only):

G6

PRIVATE INSTITUTIONS:

\$

PUBLIC INSTITUTIONS: (in-district)

\$ 613

In-state: (out-of-district)

\$ 613

Out-of-state:

\$ 1477

NONRESIDENT ALIENS:

\$ 1477

PLEASE NOTE THE FOLLOWING:

- 1) Saving the form does not Lock it. You may return at any time to make changes or update your data.
- 2) Once you have saved all of your forms, you will receive no further email reminders for the active data collection campaign.
- 3) Once saved, your data is published directly to our website, usually within 48 hours. No final "Submit" button or procedure is necessary.

I certify that the data contained in this form are accurate, correct, and up-to-date.

Name.
Nancy T. James
Title:
Research Analyst
Phone:
864-656-0584
Email:
ntjames@clemson.edu

Aid Awarded to Enrolled Undergraduates

H1 Enter total dollar amounts awarded to enrolled full-time and less than full-time degree-seeking undergraduates (using the same cohort reported in CDS Question B1, "total degree-seeking" undergraduates) in the following categories. (Note: If the data being reported are final figures for the 2016-2017 academic year (see the next item below), use the 2016-2017 academic year's CDS Question B1 cohort.) Include aid awarded to international students (i.e., those not qualifying for federal aid). Aid that is non-need-based but that was used to meet need should be reported in the need-based aid column. (For a suggested order of precedence in assigning categories of aid to cover need, see the entry for "non-need-based scholarship or grant aid" on the last page of the definitions section.)

Indicate the academic year for which data are reported for items H1, H2, H2A, and H6 below:

S	Need-based \$ (Include non-need- based aid used to meet need.) cholarships/Grants	Non-need-based \$ (Exclude non-need-based aid used to meet need.)
	Federal methodology (FM)	<u> </u>
	Which nee ds -analy sis metho d ology d oe s yo	our institution use in awarding institutional aid?
	2017-2018 estimated or	<u>•</u>
	DC1011.	

Federal

\$ 15,234,485 \$ 0.00

State (i.e., all states, not only the state in which your institution is located)

\$ 30,504,137 \$ 29,402,711

\$	23,131,523		\$	27,063,939	
	ola rs hip s /gran ne college	t s fror	n e:	xternal s ource	e s (e.g., Kiwani <mark>s, N</mark> ational Merit) not awar
\$	4,520,434		\$	3,193,372	
Tota	nl Scholarshi	ps/Gi	ant	ts	
\$	73,380,579		\$	59,660,022	
Self-Hel	р				
Stude	ent Loan s fror	m all s	our	ce s (excl ud in	g parent Ioan s)
\$	65,176,755		\$	19,381,198	
Fede	eral Work Stud	dy			
\$	2,794,256		\$	1,250	
Ctat	and other (c	a in	.+i+ı	itional) works	study/ employment (Note: Excludes Fede
	k-St <mark>ud</mark> y captu				icuay/ employment (Note. Excludes) ede
\$	0.00		\$	0	
Tota	nl Self-Help				
\$	67,971,011		\$	19,382,294	
Other					
Pare	nt Loan s				
\$	27,568,339		\$	6,145,294	
	on Waive <mark>rs</mark> : Reporting is	optio	nal	. Report tuitio	on waivers in this row if you choose to rep
	n. Do not repo				
			\$		
\$					
	etic Awards				

Awarded Aid

Institutional: Endowed scholarships, annual gifts and tuition funded grants, awarded by the college, excluding athletic aid and tuition waivers (which are reported below).

H2 List the number of degree-seeking full-time and less-than-full-time undergraduates who applied for and were awarded financial aid from any source. Aid that is non-needbased but that was used to meet need should be counted as need-based aid. Numbers should reflect the cohort awarded the dollars reported in H1.

First-time Full-time (Inc. fresh) 2) Number of degree-seeking undergraduate students (CDS Item B1 if reporting on Fall 2017 cohort) 3.651				e counted in mo full-time underg	ore than one row, and full- graduates.
b) Number of students in line a who applied for need-based financial aid 2.985 12.307 214 c) Number of students in line b who were determined to have financial need 1.826 8.958 158 d) Number of students in line c who were awarded any financial aid 1.787 8.699 130 e) Number of students in line d who were awarded any need-based scholarship or grant aid 1.680 7.459 94 f) Number of students in line d who were awarded any need-based self-help aid 1.278 6.689 104 g) Number of students in line d who were awarded any non-need-based scholarship or grant aid 1.680 7.459 94 h) Number of students in line d whose need was fully met (exclude PLUS loans, unsubsidized loans and private alternative loans.) 367 1.409 3 i) On average, the percentage of need that was met of students who were awarded any need-based aid. Exclude any aid that was awarded in excess of need as well as any resources that were awarded to replace EFC (PLUS loans, unsubsidized loans and private alternative loans)	Freshmen a) Number of de		(inc. fresh)	_	Undergrad
2,985 12,307 214 c) Number of students in line b who were determined to have financial need 1,826 8,958 158 d) Number of students in line c who were awarded any financial aid 1,787 8,699 130 e) Number of students in line d who were awarded any need-based scholarship or grant aid 1,680 7,459 94 f) Number of students in line d who were awarded any need-based self-help aid 1,278 6,689 104 g) Number of students in line d who were awarded any non-need-based scholarship or grant aid 1,680 7,459 94 h) Number of students in line d whose need was fully met (exclude PLUS loans, unsubsidized loans and private alternative loans.) 367 1,409 3 i) On average, the percentage of need that was met of students who were awarded any need-based aid. Exclude any aid that was awarded in excess of need as well as any resources that were awarded to replace EFC (PLUS loans, unsubsidized loans and private alternative loans)	3,651	19,266	622		
c) Number of students in line b who were determined to have financial need 1.826 8.958 158 d) Number of students in line c who were awarded any financial aid 1.787 8.699 130 e) Number of students in line d who were awarded any need-based scholarship or grant aid 1.680 7.459 94 f) Number of students in line d who were awarded any need-based self-help aid 1.278 6.689 104 g) Number of students in line d who were awarded any non-need-based scholarship or grant aid 1.680 7.459 94 h) Number of students in line d whose need was fully met (exclude PLUS loans, unsubsidized loans and private alternative loans.) 367 1.409 3 i) On average, the percentage of need that was met of students who were awarded any need-based aid. Exclude any aid that was awarded in excess of need as well as any resources that were awarded to replace EFC (PLUS loans, unsubsidized loans and private alternative loans)	b) Number of stu	udents in line a	who applied	for need-based fin	ancial ai d
d) Number of students in line c who were awarded any financial aid 1,787 8,699 130 e) Number of students in line d who were awarded any need-based scholarship or grant aid 1,680 7,459 94 f) Number of students in line d who were awarded any need-based self-help aid 1,278 6,689 104 g) Number of students in line d who were awarded any non-need-based scholarship or grant aid 1,680 7,459 94 h) Number of students in line d whose need was fully met (exclude PLUS loans, unsubsidized loans and private alternative loans.) 367 1,409 3 i) On average, the percentage of need that was met of students who were awarded any need-based aid. Exclude any aid that was awarded in excess of need as well as any resources that were awarded to replace EFC (PLUS loans, unsubsidized loans and private alternative loans)	2,985	12,307	214		
d) Number of students in line c who were awarded any financial aid 1.787	c) Number of stu	idents in line b	who were det	ermine d to have f	inancial nee d
e) Number of students in line d who were awarded any need-based scholarship or grant aid 1.680 7.459 94 f) Number of students in line d who were awarded any need-based self-help aid 1.278 6.689 104 g) Number of students in line d who were awarded any non-need-based scholarship or grant aid 1.680 7.459 94 h) Number of students in line d whose need was fully met (exclude PLUS loans, unsubsidized loans and private alternative loans.) 367 1.409 3 i) On average, the percentage of need that was met of students who were awarded any need-based aid. Exclude any aid that was awarded in excess of need as well as any resources that were awarded to replace EFC (PLUS loans, unsubsidized loans and private alternative loans)	1,826	8,958	158		
e) Number of students in line d who were awarded any need-based scholarship or grant aid 1.680 7.459 94 f) Number of students in line d who were awarded any need-based self-help aid 1.278 6.689 104 g) Number of students in line d who were awarded any non-need-based scholarship or grant aid 1.680 7.459 94 h) Number of students in line d whose need was fully met (exclude PLUS loans, unsubsidized loans and private alternative loans.) 367 1.409 3 i) On average, the percentage of need that was met of students who were awarded any need-based aid. Exclude any aid that was awarded in excess of need as well as any resources that were awarded to replace EFC (PLUS loans, unsubsidized loans and private alternative loans)	d) Number of stu	dents in line c	who were awa	arded any financia	l ai d
f) Number of students in line d who were awarded any need-based self-help aid 1.278 6.689 104 g) Number of students in line d who were awarded any non-need-based scholarship or grant aid 1.680 7,459 94 h) Number of students in line d whose need was fully met (exclude PLUS loans, unsubsidized loans and private alternative loans.) 367 1,409 3 i) On average, the percentage of need that was met of students who were awarded any need-based aid. Exclude any aid that was awarded in excess of need as well as any resources that were awarded to replace EFC (PLUS loans, unsubsidized loans and private alternative loans)	1,787	8,699	130		
f) Number of students in line d who were awarded any need-based self-help aid 1,278 6,689 104 g) Number of students in line d who were awarded any non-need-based scholarship or grant aid 1,680 7,459 94 h) Number of students in line d whose need was fully met (exclude PLUS loans, unsubsidized loans and private alternative loans.) 367 1,409 3 i) On average, the percentage of need that was met of students who were awarded any need-based aid. Exclude any aid that was awarded in excess of need as well as any resources that were awarded to replace EFC (PLUS loans, unsubsidized loans and private alternative loans)				arded any need-ba	sed scholarship or grant aid
g) Number of students in line d who were awarded any non-need-based scholarship or grant aid 1,680 7,459 94 h) Number of students in line d whose need was fully met (exclude PLUS loans, unsubsidized loans and private alternative loans.) 367 1,409 3 i) On average, the percentage of need that was met of students who were awarded any need-based aid. Exclude any aid that was awarded in excess of need as well as any resources that were awarded to replace EFC (PLUS loans, unsubsidized loans and private alternative loans)	1,080	7,459	94		
g) Number of students in line d who were awarded any non-need-based scholarship or grant aid 1,680 7,459 94 h) Number of students in line d whose need was fully met (exclude PLUS loans, unsubsidized loans and private alternative loans.) 367 1,409 3 i) On average, the percentage of need that was met of students who were awarded any need-based aid. Exclude any aid that was awarded in excess of need as well as any resources that were awarded to replace EFC (PLUS loans, unsubsidized loans and private alternative loans)	f) Number of stud	dents in line d	who were awa	rded any need-bas	sed self-help aid
h) Number of students in line d whose need was fully met (exclude PLUS loans, unsubsidized loans and private alternative loans.) 367 1,409 3 i) On average, the percentage of need that was met of students who were awarded any need-based aid. Exclude any aid that was awarded in excess of need as well as any resources that were awarded to replace EFC (PLUS loans, unsubsidized loans and private alternative loans)	1,278	6,689	104		
h) Number of students in line d whose need was fully met (exclude PLUS loans, unsubsidized loans and private alternative loans.) 367 1,409 3 i) On average, the percentage of need that was met of students who were awarded any need-based aid. Exclude any aid that was awarded in excess of need as well as any resources that were awarded to replace EFC (PLUS loans, unsubsidized loans and private alternative loans)		udents in line d	who were awa	a rded any non-nee	ed-based scholarship or grant
loans and private alternative loans.) 367 1,409 3 i) On average, the percentage of need that was met of students who were awarded any need-based aid. Exclude any aid that was awarded in excess of need as well as any resources that were awarded to replace EFC (PLUS loans, unsubsidized loans and private alternative loans)	1,680	7,459	94		
i) On average, the percentage of need that was met of students who were awarded any need-based aid. Exclude any aid that was awarded in excess of need as well as any resources that were awarded to replace EFC (PLUS loans, unsubsidized loans and private alternative loans)				as fully met (<u>excl</u>	ude PLUS Ioans, unsubsidized
need-based aid. Exclude any aid that was awarded in excess of need as well as any resources that were awarded to replace EFC (PLUS loans, unsubsidized loans and private alternative loans)	367	1,409	3		
	need-based aid. I that were awards loans)	Exclude any aided to replace E	that was awa FC (<u>PLUS loa</u>	arded in excess of	need as well as any resources
59 54 30	29	54	30		

j) The average financial aid package of those in line d. Exclude any resources that were awarded to replace EFC (PLUS loans, unsubsidized loans and private alternative loans.)

k) Average need-based scholarship and grant aid of those in line e \$ 10.918 \$ 9.183 \$ 3.888 1) Average need-based self-help award (excluding PLUS loans, unsubsidized loans and private alternative loans) of those in line f \$ 4.147 \$ 4.879 \$ 3.714 m) Average need-based loan (excluding PLUS loans, unsubsidized loans and private alternative loans) of those in line f who were awarded a need-based loan \$ 3.653 \$ 6.531 \$ 3.667 22.A Number of Enrolled Students Awarded Non-need-based Scholarships and Grants: List the number of degree-seeking full-time and less-than-full-time undergraduates who had no financial need and who were awarded institutional-not externalnon-need-based scholarship or grant aid. Numbers should reflect the cohort awarded the dollars reported in H1. Note: In the chart below, students may be counted as full-time undergraduates. First-time Full-time Full-time Undergrad Less than Full-time (inc. fresh) Number of students in line a who had no financial need and who were awarded institutional non-need-based scholarship or grant aid (exclude those who were awarded athletic awards and tuition benefits) 1.184 5.332 16 o) Average dollar amount of institutional non-need-based scholarship or grant aid awarded to students in line a who were awarded an institutional non-need-based athletic grant or scholarship 48 297 14 q) Average dollar amount of institutional non-need-based athletic grants and scholarships awarded to students in line p \$ 22,562 \$ 23,356 \$ 25,061			\$	11,584	, ,	5,700		
\$ 10,918 \$ 9,183 \$ 3,888 1) Average need-based self-help award (excluding PLUS loans, unsubsidized loans and private alternative loans) of those in line f \$ 4,147 \$ 4,879 \$ 3,714 m) Average need-based loan (excluding PLUS loans, unsubsidized loans and private alternative loans) of those in line f who were awarded a need-based loan \$ 3,653 \$ 6,531 \$ 3,667 12.A Number of Enrolled Students Awarded Non-need-based Scholarships and Grants: List the number of degree-seeking full-time and less-than-full-time undergraduates who had no financial need and who were awarded institutional-not external-non-need-based scholarship or grant ald. Numbers should reflect the cohort awarded the dollars reported in H1. Note: In the chart below, students may be counted in more than one row, and full-time freshmen should also be counted as full-time undergraduates. First-time Full-time Undergrad n) Number of students in line a who had no financial need and who were awarded institutional non-need-based scholarship or grant aid (exclude those who were awarded athletic awards and tuition benefits) 1.184 5.332 16 o) Average dollar amount of institutional non-need-based scholarship or grant aid awarded to students in line a who were awarded an institutional non-need-based athletic grant or scholarship 48 297 14								
1) Average need-based self-help award (excluding PLUS loans, unsubsidized loans and private alternative loans) of those in line f \$ 4.147 \$ 4.879 \$ 3.714 m) Average need-based loan (excluding PLUS loans, unsubsidized loans and private alternative loans) of those in line f who were awarded a need-based loan \$ 3.653 \$ 6.531 \$ 3.667 12.A Number of Enrolled Students Awarded Non-need-based Scholarships and Grants: List the number of degree-seeking full-time and less-than-full-time undergraduates who had no financial need and who were awarded institutional-not externalnon-need-based scholarship or grant aid. Numbers should reflect the cohort awarded the dollars reported in H1. Note: In the chart below, students may be counted in more than one row, and full-time freshmen should also be counted as full-time undergraduates. First-time Full-time Full-time Undergrad Less than Full-time (inc. fresh) Undergrad n) Number of students in line a who had no financial need and who were awarded institutional non-need-based scholarship or grant aid (exclude those who were awarded athletic awards and tuition benefits) 1.184 5.332 16 o) Average dollar amount of institutional non-need-based scholarship or grant aid awarded to students in line a who were awarded an institutional non-need-based athletic grant or scholarship 48 297 14	k) A	Average	nee d -ba	sed sch	ola rs hij	o and gra	ant ai d of tho s e in lin	e e
m) Average need-based loan (excluding PLUS loans, unsubsidized loans and private alternative loans) of those in line f who were awarded a need-based loan \$ 3.653	\$	10,918	\$	9,183	\$	3,888		
m) Average need-based loan (excluding PLUS loans, unsubsidized loans and private alternative loans) of those in line f who were awarded a need-based loan \$ 3.653							cluding PLUS Ioans, u	unsubsidized loans and
alternative loans) of those in line f who were awarded a need-based loan \$ 3.653	\$	4,147	\$	4,879	\$	3,714		
A Number of Enrolled Students Awarded Non-need-based Scholarships and Grants: List the number of degree-seeking full-time and less-than-full-time undergraduates who had no financial need and who were awarded institutional-not externalnon-need-based scholarship or grant aid. Numbers should reflect the cohort awarded the dollars reported in H1. Note: In the chart below, students may be counted in more than one row, and full-time freshmen should also be counted as full-time undergraduates. First-time Full-time Full-time Undergrad Less than Full-time Freshmen (inc. fresh) Undergrad n) Number of students in line a who had no financial need and who were awarded institutional non-need-based scholarship or grant aid (exclude those who were awarded athletic awards and tuition benefits) 1,184 5,332 16 o) Average dollar amount of institutional non-need-based scholarship or grant aid awarded to students in line a who were awarded an institutional non-need-based athletic grant or scholarship 48 297 14 q) Average dollar amount of institutional non-need-based athletic grants and scholarships awarded to students in line p		_				_		·
List the number of degree-seeking full-time and less-than-full-time undergraduates who had no financial need and who were awarded institutional-not externalnon-need-based scholarship or grant aid. Numbers should reflect the cohort awarded the dollars reported in H1. Note: In the chart below, students may be counted in more than one row, and full-time freshmen should also be counted as full-time undergraduates. First-time Full-time Full-time Undergrad Less than Full-time Freshmen (inc. fresh) Undergrad n) Number of students in line a who had no financial need and who were awarded institutional non-need-based scholarship or grant aid (exclude those who were awarded athletic awards and tuition benefits) 1.184 5.332 16 o) Average dollar amount of institutional non-need-based scholarship or grant aid awarded to students in line n \$ 6.585 \$ 5.071 \$ 1.704 p) Number of students in line a who were awarded an institutional non-need-based athletic grant or scholarship 48 297 14 q) Average dollar amount of institutional non-need-based athletic grants and scholarships awarded to students in line p	\$	3,653	\$	6,531	\$	3,667		
institutional non-need-based scholarship or grant aid (exclude those who were awarded athletic awards and tuition benefits) 1,184 5,332 16 o) Average dollar amount of institutional non-need-based scholarship or grant aid awarded to students in line n \$ 6,585 \$ 5,071 \$ 1,704 p) Number of students in line a who were awarded an institutional non-need-based athletic grant or scholarship 48 297 14 q) Average dollar amount of institutional non-need-based athletic grants and scholarships awarded to students in line p	t	he coho nay be o ounted First-ti	ort awai counted as full-	rded th I in mo time u	e dolla re tha ndergr	ars repo n one ro aduates	rted in H1. Note: Ir ow, and full-time f	n the chart below, students reshmen should also be
o) Average dollar amount of institutional non-need-based scholarship or grant aid awarded to students in line n \$ 6,585 \$ 5,071 \$ 1,704 p) Number of students in line a who were awarded an institutional non-need-based athletic grant or scholarship 48 297 14 q) Average dollar amount of institutional non-need-based athletic grants and scholarships awarded to students in line p		Freshm	en			(inc. fre	sh)	Undergrad
awarded to students in line n \$ 6,585 \$ 5,071 \$ 1,704 p) Number of students in line a who were awarded an institutional non-need-based athletic grant or scholarship 48 297 14 q) Average dollar amount of institutional non-need-based athletic grants and scholarships awarded to students in line p	ir) Nu mbei n s titution	r of stude nal non-r	nee d -ba	line a v sed sch	vho ha d r nola rs hip	no financial need and or grant aid (exclud	d who were awarded
p) Number of students in line a who were awarded an institutional non-need-based athletic grant or scholarship 48 297 14 q) Average dollar amount of institutional non-need-based athletic grants and scholarships awarded to students in line p	ir) Number nstitution warded a	r of studenal non-r	nee d -ba awards a	line a v sed sch and tuit	vho had r nola rs hip ion bene	no financial need and or grant aid (exclud	d who were awarded
athletic grant or scholarship 48 297 14 q) Average dollar amount of institutional non-need-based athletic grants and scholarships awarded to students in line p	ir a) Number nstitution warded a 1,184) Average warded to	r of studenal non-rethletic a	awards a 3332 amoun ts in lin	line a vased schand tuit	who had r nolarship ion bene 16	no financial need and or grant aid (exclud fits)	d who were awarded e those who were
q) Average dollar amount of institutional non-need-based athletic grants and scholarships awarded to students in line p	ir a) Number nstitution warded a 1,184) Average warded to	r of studenal non-rethletic a	awards a 3332 amoun ts in lin	line a vased schand tuit	who had r nolarship ion bene 16	no financial need and or grant aid (exclud fits)	d who were awarded e those who were
scholarships awarded to students in line p	ir a o a	Number stitution warded a 1,184 Average warded to \$ 6,585 Number stitution warded to \$ 6,585	r of studenal non-rethletic as ge dollar ostuden	amounts in lin	t of ins	who had renolarship ion bene	no financial need and or grant aid (exclud fits) I non-need-based sc	d who were awarded e those who were holarship or grant aid
\$ 22,562	ir a o a) Number stitution warded a 1,184) Average warded to \$ 6,585) Number thletic g	r of studenal non-rethletic as see dollar os studen as r of studen ar or see as	amounts in linents in	line a value a	who had renolarship ion beneate 16 titutiona \$ 1,704 who were	no financial need and or grant aid (exclud fits) I non-need-based sc	d who were awarded e those who were holarship or grant aid
	ir a o a p a) Number stitution warded a 1,184) Average warded to \$ 6,585) Number thletic g 48	r of student s	amoun 5,071 ents in lin cholars	line a value a	who had renolarship ion beneate the stitutional stitut	no financial need and or grant aid (excludefits) I non-need-based sc awarded an institution	d who were awarded e those who were holarship or grant aid onal non-need-based

H3 Incorporated into H1 above.

Note: These are the graduates and loan types to include and exclude in order to fill out CDS H4 and H5.

Include: * 2017 undergraduate class: all students who started at your institution as first-time students and received a bachelor's degree between July 1, 2016 and June 30, 2017. * only loans made to students who borrowed while enrolled at your institution. * co-signed loans.

pa	rent	e: * students who transferred in. * money borrowed at other institutions. * loans * students who did not graduate or who graduated with another degree ficate (but no bachelor's degree)
H4		
	instit	ide the number of students in the 2017 undergraduate class who started at your tution as first-time students and received a bachelor's degree between July 1, 2016 June 30, 2017. Exclude students who transferred into your institution.
	#	2,842

H5 Number and percent of students in class (defined in H4 above) borrowing from federal, non-federal, and any loan sources, and the average (or mean) amount borrowed. NOTE: The "Average per-undergraduate-borrower cumulative principal borrowed," is designed to provide better information about student borrowing from federal and nonfederal (institutional, state, commercial) sources. The numbers, percentages, and averages for each row should be based only on the loan source specified for the particular row. For example, the federal loans average (row b) should only be the cumulative average of federal loans and the private loans average (row e) should only be the cumulative average of private loans.

Number in the class (defined in H4 above) who borrowed from the types of loans specified in the first column

Percent of the class (defined above) who borrowed from the types of loans specified in the first column (nearest 1%)

Average per-undergraduateborrower cumulative principal borrowed from the types of loans in the first column (nearest \$1)

a) Any loan program: Federal Perkins, Federal Stafford Subsidized and Unsubsidized, institutional, state, private loans that your institution is aware of, etc. Include both Federal Direct Student Loans and Federal Family Education Loans.

#	1,310		46	%		\$	30,201
---	-------	--	----	---	--	----	--------

b) Federal loan programs: Federal Perkins, Federal Stafford Subsidized and Unsubsidized. Include both Federal Direct Student Loans and Federal Family Education Loans.

#	1,25	44	%	\$	21,647

c) Institutional loan programs.



d) State Ioan programs.

#	0	0	%	\$	0	
"	•	_	/ 0	Ψ		

e) Private student loans made by a bank or lender.

#	341	12	%	\$	36,101

Aid to Undergraduate Degreeseeking Nonresident Aliens

H6 Indicate your institution's policy regarding institutional scholarship and grant aid for undergraduate degree-seeking nonresident aliens: Institutional need-based scholarship or grant aid is available Institutional non-need-based scholarship or grant aid is available \boxtimes Institutional scholarship or grant aid is not available If institutional financial aid is available for undergraduate degree-seeking nonresident aliens, provide the number of undergraduate degree-seeking nonresident aliens who were awarded need-based or non-need-based aid: Average dollar amount of institutional financial aid awarded to undergraduate degreeseeking nonresident aliens: \$ Total dollar amount of institutional financial aid awarded to undergraduate degree-seeking nonresident aliens: \$ H7 Check off all financial aid forms nonresident alien first-year financial aid applicants must submit: Institution's own financial aid form CSS/Financial Aid PROFILE П International Student's Financial Aid Application \boxtimes International Student's Certification of Finances Other (please specify) If you selected Other please specify:

Note: Report numbers and dollar amounts for the same academic year checked in item H1.

Process for First-Year/Freshman Students

H8 Check off all financial aid forms domestic first-year (freshman) financial aid applicants must submit:

Ш	Institution's own financial aid form	
	CSS/Financial Aid PROFILE	
	State aid form	
	Noncustodial PROFILE	
	Business/Farm Supplement	
	Other (please specify)	
If	If you selected Other please specify:	
но т	Indicate filing dates for first-year (freshma	in) students:
115	Priority date for filing required financial aid for	
		1113.
	04/01	
	Deadline for filing required financial aid forms:	
	□ No deadline for filing required forms (applied)	cations processed on a rolling basis):
H10	0 Indicate notification dates for first-year (freshman) students: (answer a or b)
	a.) Students notified on or about (date):	
	b.) Students notified on a rolling basis:	
	Yes	▼
	If yes, starting date:	
	04/01	
H11	11 Indicate reply dates:	
	Students must reply by (date):	
	or within weeks of notification.	
	3	

Types of Aid Available

Please check off all types of aid available to undergraduates at your institution:

H12 Loans

\boxtimes	Direct Subsidized Stafford Loans
\boxtimes	Direct Unsubsidized Stafford Loans
\boxtimes	Direct PLUS Ioans
\boxtimes	Federal Perkins Loans
	Federal Nursing Loans
\boxtimes	State Loans
\boxtimes	College/university loans from institutional funds
	Other (please specify)
If	you selected Other please specify:
H13	Scholarships and Grants
Ne	eed-ba s ed:
\boxtimes	Federal Pell
\boxtimes	SEOG
\boxtimes	State scholarships/grants
\boxtimes	Private scholarships
\boxtimes	College/university scholarship or grant aid from institutional funds
	United Negro College Fund
\boxtimes	Federal Nursing Scholarships
	Other (please specify)
	If you selected Other please specify:
H14	Check off criteria used in awarding institutional aid. Check all that apply.
	Academics
	Non-need Non-need
	Need-based
	Alumni affiliation
	□ Non-need
	□ Need-based

I EDEVAT DIVECT STOREM FOOM EVOODED (DIVECT FOOD)

Art		
\boxtimes	Non-need	
	Need-based	
Δtk	nletics	
XII	Non-need	
	Need-based	
	Neeu-Da s eu	
Jok	o skills	
	Non-need	
	Need-based	
RO		
	Non-need	
	a ders hip	
	Non-need	
	Need-based	
Mir	nority s tat us	
\boxtimes	Non-need	
\boxtimes	Need-based	
Mu	cic /drama	
Mu	sic/drama Non-need	
	Need-based	
	Neeu-Da s eu	
Rel	ligio us affiliation	
	Non-need	
	Need-based	
Sta	ate/district residency	
\boxtimes	Non-need	
\boxtimes	Need-based	

PLEASE NOTE THE FOLLOWING:

1) Saving the form does not Lock it. You may return at any time to make changes

or update your data.

2) Once saved, your data is published directly to our website, usually within 48 hours. No final "Submit" button or procedure is necessary.

I certify that the data contained in this form are accurate, correct, and up-to-date.

name.
Nancy T James
Title:
Research Analyst
Phone:
864-656-0584
Email:
ntjame s @clem s on.e du

Instructional Faculty

Please report number of instructional faculty members in each category for Fall 2017. Include faculty who are on your institution's payroll on the census date your institution uses for IPEDS/AAUP.

I-1 The following definition of full-time instructional faculty is used by the American Association of University Professors (AAUP) in its annual Faculty Compensation Survey (the part time definitions are not used by AAUP). Instructional Faculty is defined as those members of the instructional-research staff whose major regular assignment is instruction, including those with released time for research. Use the chart below to determine inclusions and exclusions:

	time	Part-time
(a) instructional faculty in preclinical and clinical medicine, faculty who are not paid (e.g., those who donate their services or are in the military), or research-only faculty, post-doctoral fellows, or predoctoral fellows	Exclude	Include only if they teach one or more non- clinical credit courses
(b) administrative officers with titles such as dean of students, librarian, registrar, coach, and the like, even though they may devote part of their time to classroom instruction and may have faculty status	Exclude	Include only if they teach one or more non- clinical credit courses
(c) other administrators/staff who teach one or more non- clinical credit courses even though they do not have faculty status	Exclude	Include
(d) undergraduate or graduate students who assist in the		

	courses, but h hing fellow, a		such as teachir	ng	Exclude	Exclude
· ·	sabbatical or		pay		Include	Exclude
· -	eave without				Exclude	Exclude
g) replacement eave with pay		raculty on	sabbatical lea	ive or	Exclude	Include
cluding those	with release	d time for				
			s and other ins			
			es full-time fac rs, or two four-	-	_	
	•		al faculty but v		-	~
			as part-time fa			
			esignate them			
nerican indiar spanic.	n or Alaskan r	native; Asia	an, Native Haw	allan or oth	er Pacific	Islander; or
-	udes such deg	rees as Do	ctor of Philoso	phy, Doctor	of Educat	tion, Doctor
			lic Health in ar			
	•	•	ublic administr			
_	•	•	ofessional," inc	_	• •	
			pathic medicin			
'harm), podia CM), or law (J		(DPM), Ve	terinary medic	ine (DVM),	cniropraci	tic (DC or
		dearee in	a field: examp	le. M. Arch (architect	ure) and
A (master of		g	a moral oxamp	, , ,	(4101111000	,
Full ti		P	art time		Total	
a.) Total numl	ber of in stru ctio	onal faculty				
1,248	400	1,648				
1,246	400	1,040				
b.) I otal numl	ber who are me	embe rs of m	inority groups			
246	36	282				
c.) Total num!	ber who are wo	men				
482	172	654				
402	172	034				
d.) Total numb	ber who are me	en				
766	228	994				
a) Total numb	hor who are no	n-rosidont a	lien s (internatior	221)		
e.) Total num	Jei who are no	ii-iesiueiit a	mens (mtemation	iai)		
2	2	4				
f.) Total numb	oer with doctor	ate, or othe	r terminal d egree	9		
			3.00			
1,077	200	1,277				
g.) Total numl	be <mark>r w</mark> ho s e high	e s t degree i	s a master's but i	not a termina	l ma s te r 's	
160	124	284				
100	124	204				
I- > T - + - 1	1 1 1	1 1 1	. 1 1 1 1.			

h.) Total number whose highest degree is a bachelor's

6 44 50
i.) Total number whose highest degree is unknown or other (Note: Items f , g , h , and i must sum up to item a .)
5 32 37
j.) Total number in stand-alone graduate/ professional programs in which faculty teach virtually only graduate-level students

Student to Faculty Ratio

I-2 Report the Fall 2017 ratio of full-time equivalent students (full-time plus 1/3 part time) to full-time equivalent instructional faculty (full time plus 1/3 part time). In the ratio calculations, exclude both faculty and students in stand-alone graduate or professional programs such as medicine, law, veterinary, dentistry, social work, business, or public health in which faculty teach virtually only graduate level students. Do not count undergraduate or graduate student teaching assistants as faculty.

students faculty
Fall 2017 Student to Faculty ratio:

1.381

Undergraduate Class Size

22,456

16

to 1

I-3 In the table below, please use the following definitions to report information about the size of classes and class sections offered in the Fall 2017 term.

Class Sections: A class section is an organized course offered for credit, identified by discipline and number, meeting at a stated time or times in a classroom or similar setting, and not a subsection such as a laboratory or discussion session.

Undergraduate class sections are defined as any sections in which at least one degree-seeking undergraduate student is enrolled for credit. Exclude distance learning classes and noncredit classes and individual instruction such as dissertation or thesis research, music instruction, or one-to-one readings. Exclude students in independent study, co-operative programs, internships, foreign language taped tutor sessions, practicums, and all students in one-on-one classes. Each class section should be counted only once and should not be duplicated because of course catalog cross-listings.

Class Subsections: A class subsection includes any subsection of a course, such as laboratory, recitation, and discussion subsections that are supplementary in nature and are scheduled to meet separately from the lecture portion of the course. Undergraduate subsections are defined as any subsections of courses in which degree-seeking undergraduate students enrolled for credit. As above, exclude noncredit classes and individual instruction such as dissertation or thesis research, music instruction, or one-to-one readings. Each class subsection should be counted only once and should not be duplicated because of course catalog cross-listings.

Using the above definitions, please report for each of the following class-size intervals the number of class sections and class subsections offered in Fall 2017. For

example, a lecture class with 800 students who met at another time in 40 separate labs with 20 students should be counted once in the "100+" column in the class section column and 40 times under the "20-29" column of the class subsections table.

 $\label{lem:number} \textbf{Number of Class Sections with Undergraduates Enrolled}.$

Undergraduate Class Size (provide numbers)

2-9	10-19	20-29	30-39	40-49	50-99	100+	Total
Cla ss Sect	tion s						
512	964 274	287	312	288 129	2,766		
Cla ss Sub-	-Section s						

PLEASE NOTE THE FOLLOWING:

- 1) Saving the form does not Lock it. You may return at any time to make changes or update your data.
- 2) Once saved, your data is published directly to our website, usually within 48 hours. No final "Submit" button or procedure is necessary.

I certify that the data contained in this form are accurate, correct, and up-to-date.

Marrie.	
Nancy T James	
Title:	
Research Analyst	
Phone:	
8646560584	
Email:	
ntjames@clemson.edu	

Degrees conferred between July 1, 2016 and June 30, 2017

For each of the following discipline areas, provide the percentage of diplomas/certificates, associate, and Bachelor's degrees awarded. To determine the percentage, use majors, not headcount (e.g. students with one degree but a double major will be represented twice). Calculate the percentage from your institution's IPEDS Completions by using the sum of 1st and 2nd majors for each CIP code as the numerator and the sum of the Grand Total by 1st Majors and the Grand Total by 2nd major as the denominator. If you prefer, you can compute the percentages using 1st majors only.

Category	Diploma/ Certificates	Associate	Bachelor's	CIP 2010 Categories to Include
Agriculture				
		5	1	

Natural resources and conservation	
1	3
Architecture	4
1	4
Area, ethnic, and gender studies	
0	5
Communications/journalism	
0	9
Communication technologies	
	10
Computer and information sciences	
3	11
Personal and culinary services	
Tersonal and carmary sorvices	12
Education	
3	13
Engineering	
	14
Engineering technologies	
1	15
Foreign languages, literatures, and linguistics	
2	16
2	
Family and consumer sciences	
	19
1 /1	
Law/legal studies	22
English	

4		23
Liberal arts/general studies		24
		24
Library science		
		25
Biological/life sciences		
10)	26
Mathematics and statistics		27
1		27
Military science and military technolog	ies	
		28 and 29
Interdisciplinary studies		
Interdisciplinary studies		30
Parks and recreation		
3		31
Philosophy and religious studies		
0		38
Theology and religious vocations		
Theology and religious vocations		39
Physical sciences		
1		40
Science technologies		
		41
Psychology		42
6		74
Homeland Security, law enforcement, fi	refighting,	and protective se

/13

			43
Public administra	ation an d s ocial s	service s	
			44
Social sciences			
		7	45
Construction tra	des		46
			40
Mechanic an d r e	epair technologie	S	
			47
Precision produc	ction		
			48
I ransportation a	and materials mov	ving	49
			49
Visual and perfo	rming arts		
		4	50
Health professio	ns and related pro	ogram s	
		7	51
5			
Business/market	ing		E2
		19	52
History			
		1	54
Other			
Totals (should	= 100%)		
0	0	100	

PLEASE NOTE THE FOLLOWING:

1) Saving the form does not Lock it. You may return at any time to make changes or update your data.

Name:			
Nancy T James			
Title:			
Research Analyst			
Phone:			
8646560584			
Email:			
ntjame s@ clem s on.ee	du		